# MCRapper: Monte-Carlo Rademacher Averages for Poset Families and Approximate Pattern Mining\*

LEONARDO PELLEGRINA, Università di Padova, Italy CYRUS COUSINS, Brown University, USA FABIO VANDIN, Università di Padova, Italy MATTEO RIONDATO, Amherst College, USA

## "I'm an MC still as honest" - Eminem, Rap God

We present MCRAPPER, an algorithm for efficient computation of Monte-Carlo Empirical Rademacher Averages (MCERA) for families of functions exhibiting poset (e.g., lattice) structure, such as those that arise in many pattern mining tasks. The MCERA allows us to compute upper bounds to the maximum deviation of sample means from their expectations, thus it can be used to find both 1. statistically-significant functions (i.e., patterns) when the available data is seen as a sample from an unknown distribution, and 2. approximations of collections of high-expectation functions (e.g., frequent patterns) when the available data is a small sample from a large dataset. This flexibility offered by MCRAPPER is a big advantage over previously proposed solutions, which could only achieve one of the two. MCRAPPER uses upper bounds to the discrepancy of the functions to efficiently explore and prune the search space, a technique borrowed from pattern mining itself. To show the practical use of MCRAPPER, we employ it to develop an algorithm TFP-R for the task of True Frequent Pattern (TFP) mining, by appropriately computing approximations of the negative and positive borders of the collection of patterns of interest, which allow an effective pruning of the pattern space and the computation of strong bounds to the supremum deviation. TFP-R gives guarantees on the probability of including any false positives (precision) and exhibits higher statistical power (recall) than existing methods offering the same guarantees. We evaluate MCRAPPER and TFP-R and show that they outperform the state-of-the-art for their respective tasks.

# CCS Concepts: • Information systems $\rightarrow$ Data mining; • Mathematics of computing $\rightarrow$ Probabilistic algorithms; • Theory of computation $\rightarrow$ Sketching and sampling.

Additional Key Words and Phrases: Approximation Algorithms, Frequent Patterns, Itemsets, Sampling, Significant Patterns, Statistical Testing, Statistical Learning Theory, Subgroup Discovery

#### **ACM Reference Format:**

Leonardo Pellegrina, Cyrus Cousins, Fabio Vandin, and Matteo Riondato. 2022. MCRapper: Monte-Carlo Rademacher Averages for Poset Families and Approximate Pattern Mining. *ACM Trans. Knowl. Discov. Data.* 16, 6, Article 124 (May 2022), 30 pages. https://doi.org/10.1145/3532187

# **1 INTRODUCTION**

Pattern mining is a key sub-area of knowledge discovery from data, with a large number of variants (from itemsets mining [1] to subgroup discovery [16], to sequential patterns [2], to graphlets [3])

\*A preliminary version of this work [22] appeared in the proceedings of ACM KDD'20.

Authors' addresses: Leonardo Pellegrina, Dept. of Information Engineering, Università di Padova, Via G. Gradenigo 6/B, Padova, IT-35131, Italy, pellegri@dei.unipd.it; Cyrus Cousins, Dept. of Computer Science, Brown University, 115 Waterman St., Providence, RI, 02912, USA, ccousins@cs.brown.edu; Fabio Vandin, Dept. of Information Engineering, Università di Padova, Via G. Gradenigo 6/B, Padova, IT-35131, Italy, fabio.vandin@unipd.it; Matteo Riondato, Dept. of Computer Science, Amherst College, AC #2232 Amherst College, Amherst, MA, 01002, USA, mriondato@amherst.edu.

© 2022 Copyright held by the owner/author(s). Publication rights licensed to ACM.

This is the author's version of the work. It is posted here for your personal use. Not for redistribution. The definitive Version of Record was published in *ACM Transactions on Knowledge Discovery from Data*, https://doi.org/10.1145/3532187.

tailored to applications ranging from market basket analysis to spam detection to recommendation systems. Ingenious algorithms for all variants have been proposed over the years, and pattern mining is both widely used in practice and an extremely vibrant area of research.

In this work, we are interested in the analysis of *samples* for pattern mining. There are two meanings of "sample" in this context, but, as we now argue, they are really two sides of the same coin, and our methods work for both sides.

The first meaning is *sample* as a *small random sample of a large dataset*: since mining patterns becomes more expensive as the dataset grows, it is reasonable to mine only a small random sample that fits into the main memory of the machine. Recently, this meaning of sample as "sample-of-the-dataset" has been used also to enable interactive data exploration using progressive algorithms for pattern mining [31]. The patterns obtained from the sample are an *approximation* of the exact collection, due to the noise introduced by the sampling process. To obtain desirable probabilistic guarantees, one must study the *trade-off between the size of the sample and the quality of the approximation*. Many works have obtained progressively better characterizations of the trade-off using advanced probabilistic concepts [8, 25, 26, 28, 31, 36]. Recent methods [25, 26, 28, 31] use VC-dimension, pseudodimension, and Rademacher averages [4, 17], key concepts from statistical learning theory [38] (see also Sect. 2 and Sect. 3.2), because they allow to obtain uniform (i.e., simultaneous) probabilistic guarantees on the deviations of all sample means (e.g., sample frequencies, or other measure of interestingness) of all patterns from their expectations (the exact interestingness of the patterns in the dataset).

The second meaning is *sample* as a *sample from an unknown data generating process*: the whole dataset is seen as a collection of samples from an unknown distribution, and the goal of mining patterns from the available dataset is to gain approximate information (or better, discover knowledge) about the distribution. This area is known as *statistically-sound pattern discovery* [14], and there are many different flavors of it, from significant pattern mining [35] on transactional datasets [15, 23], sequences [37], or graphs [34], to true frequent itemset mining [27], to, at least in part, contrast pattern mining [5]. Many works in this area also use concepts from statistical learning theory, such as empirical VC-dimension [27] or Rademacher averages [23], because, once again, these concepts allow to get very sharp bounds on the maximum difference between the observed interestingness on the sample and the unknown interestingness according to the distribution.

The two meanings of "sample" are really two sides of the same coin, because also in the first case the goal is to approximate an unknown distribution from a sample, thus falling back into the second case. Despite this similarity, previous contributions have been extremely point-of-view-specific and pattern-type-specific (e.g., only *either* for approximating frequent itemsets [25, 26] or subgroups [29], or sequences [30, 32] from a sample, *or* for discovering significant patterns [23, 27]). In part, these limitations are due to the techniques used to study the trade-off between sample size and quality of the approximate collections of patterns from samples, while giving guarantees on the quality of the approximation: our proposed method can easily be adapted to approximate collections of frequent itemsets, frequent sequences, true frequent patterns, significant patterns, and many other tasks, even outside of pattern mining.

At the core of our approach is the *n*-Trials Monte-Carlo (Empirical) Rademacher Average (*n*-MCERA) [4] (see (4)), which has the flexibility and the power needed to achieve our goals, as it gives much sharper bounds to the deviation of sample means from their expectations than other approaches. The main challenges in using the *n*-MCERA in practical data analysis algorithms are two: (1) similar to many other quantities from statistical learning theory, an efficient method is needed to compute the *n*-MCERA, and this method may (and likely should) depend on the family of functions of interest; and (2) in order to leverage the full power of the deviation bounds that

use the *n*-MCERA, it is important to carefully identify the *best* family or families of functions to consider for the specific data analysis task being studied, where "best" should be interpreted from both a statistical and a computational point of view, therefore tying this second challenge to the first one.

*Contributions.* We present MCRAPPER, an algorithm for the fast computation of the *n*-MCERA of families of functions with a poset structure, which often arise in pattern mining tasks (Sect. 3.1).

- MCRAPPER is the first algorithm to compute the *n*-MCERA efficiently. It achieves this goal by using sharp upper bounds to the discrepancy of each function in the family (Sect. 4.1) to quickly prune large parts of the function search space during the exploration necessary to compute the *n*-MCERA, in a branch-and-bound fashion. We also develop a novel sharper upper bound to the supremum deviation of sample means from their expectations using the 1-MCERA (Thm. 4.7). It holds for any family of functions, and is of independent interest.
- To showcase the practical strength of MCRAPPER, we develop TFP-R (Sect. 5), a novel algorithm for the extraction of the True Frequent Patterns (TFP) [27]. TFP-R gives probabilistic guarantees on the quality of its output: with probability at least  $1 \delta$  (over the choice of the sample and the randomness used in the algorithm), for user-supplied  $\delta \in (0, 1)$ , the output is guaranteed to not contain any false positives. That is, TFP-R controls the Family-Wise Error Rate (FWER) at level  $\delta$  while achieving high statistical power, thanks to the use of the *n*-MCERA and of novel *variance-aware* tail bounds (Thm. 3.5). We also discuss other applications of MCRAPPER, to emphasize its flexibility as a general-purpose algorithm.
- We conduct an extensive experimental evaluation of MCRAPPER and TFP-R on real datasets (Sect. 6), and compare their performance with that of state-of-the-art algorithms for their respective tasks. MCRAPPER, thanks to the *n*-MCERA, computes much sharper (i.e, lower) upper bounds to the supremum deviation than algorithms using the looser Massart's lemma [33, Lemma 26.8]. TFP-R extracts many more TFPs (i.e., has higher statistical power) than existing algorithms with the same guarantees.

The present article extends the conference version [22] in multiple ways, including:

- We give a new algorithm for mining the True Frequent Patterns presented in Sect. 5, so it computes an even better approximation of this collection of patterns. This new approach decomposes the problem into obtaining independent approximations of the *negative and positive borders* of the collection of patterns of interest. This choice is a better solution to the second challenge in using the *n*-MCERA mentioned above. This decomposition enables the algorithm to achieve higher power (i.e., return more TFPs) while maintaining the same probabilistic guarantees on the presence of any false positive in the output.
- We also show a variant of the TFP-mining algorithm that (probabilistically) returns two collections of patterns, one with perfect precision and one with perfect recall, thus achieving the best of both worlds.
- We include all the proofs of our theoretical results, after fine tuning their hypotheses and assumptions, to make our work as general as possible. We add examples and figures to help the understanding of important concepts.
- We include additional experimental results to study the composition of the error bound as the number *n* of Monte-Carlo trials, and to show the behavior of the algorithm for different values of the minimum frequency threshold  $\theta$ .

# 2 RELATED WORK

Our work applies to both the "small-random-sample-from-large-dataset" and the "dataset-as-a-sample" settings, so we now discuss the relationship of our work to prior art in both settings. We do

not study the important but different task of output sampling in pattern mining [6, 12]. We focus on works that use concepts from statistical learning theory: these are the most related to our work, and most often the state of the art in their areas. More details are available in surveys [14, 25].

The idea of mining a small random sample of a large dataset to speed up the pattern extraction step was proposed for the case of itemsets by Toivonen [36] shortly after the first algorithm for the task had been introduced. The trade-off between the sample size and the quality of the approximation obtained from the sample has been progressively better characterized [8, 25, 26], with large improvements due to the use of concepts from statistical learning theory. Riondato and Upfal [25] study the VC-dimension of the itemsets mining task, which results in a worst-case dataset-dependent but sample- and distribution-agnostic characterization of the trade-off. The major advantage of using Rademacher averages [17], as we do in MCRAPPER is that the characterization is now sample-and-distribution-dependent, which gives much better upper bounds to the maximum deviation of sample means from their expectations. Rademacher averages were also used by Riondato and Upfal [26], but they used worst-case upper bounds (based on Massart's lemma [33, Lemma 26.2]) to the empirical Rademacher average of the task, resulting in excessively large bounds. MCRAPPER instead computes the *exact n*-MCERA of the family of interest on the observed sample, without having to consider the worst case. For other kinds of patterns, Riondato and Vandin [29] studied the pseudodimension of subgroups, while Santoro et al. [30] and Servan-Schreiber et al. [32] considered the (empirical) VC-dimension and Rademacher averages for sequential patterns. MCRAPPER can be applied in all these cases, and obtains better bounds because it uses the *sample*and-distribution-dependent n-MCERA, rather than a worst case dataset-dependent bound.

Significant pattern mining considers the dataset as a sample from an unknown distribution. Many variants and algorithms are described in the survey by Hämäläinen and Webb [14]. We discuss only the two most related to our work. Riondato and Vandin [27] introduce the problem of finding the true frequent itemsets, i.e., the itemsets that are frequent w.r.t. the unknown distribution. They propose a method based on empirical VC-dimension to compute the frequency threshold to use to obtain a collection of true frequent patterns with no false positives (see also Sect. 5). Our algorithm TFP-R uses the *n*-MCERA, and as we show in Sect. 6, it greatly outperforms the state-of-the-art (a modified version of the algorithm by Riondato and Upfal [26] for approximate frequent itemsets mining). Pellegrina et al. [23] use empirical Rademacher averages in their work for significant pattern mining. As their work uses the bound by Riondato and Upfal [26], the same comments about the *n*-MCERA being a superior approach hold.

Our approach to bounding the supremum deviation by computing the *n*-MCERA with efficient search space exploration techniques is novel, not just in knowledge discovery, as the *n*-MCERA has received scant attention. In fact, the only use of the *n*-MCERA predating the conference version of our paper is the work of De Stefani and Upfal [11], which uses it to control the generalization error in a sequential and adaptive setting, but do not discuss efficient computation. Subsequently, Cousins and Riondato [9] presented refined sharp bounds to the supremum deviation that can use the *n*-MCERA, but do not focus on how to compute them efficiently. Pellegrina [21, Ch. 7] proved self-bounding properties of the *n*-MCERA, and used them to obtain sharp variance-dependent bounds relating the *n*-MCERA for computing approximations of betweenness centrality in large graphs, a very different task that has no connection with pattern mining, and for which the computation of the *n*-MCERA is straightfoward. We believe that the lack of attention to the *n*-MCERA can be explained by the fact that there were no efficient algorithms for it, a gap now filled by MCRAPPER.

Symbol	Name / Meaning		
$\mathcal{F},\mathcal{F}^{\odot}$	Family of functions, and its range-centralized counterpart (see (12))		
X	Domain of ${\cal F}$		
$[a,b] \subset \mathbb{R}, c, z$	Co-domain of $\mathcal{F}$ , $c =  b - a $ , $z = \max\{ a ,  b \}$		
≤	Binary relation between functions in $\mathcal F$ (see (2))		
d(f)	Set of the descendants of $f \in \mathcal{F}$ (see Sect. 3.1)		
μ	Probability distribution over the domain $X$ of $\mathcal F$		
m	Sample size		
S	Collection of <i>m</i> i.i.d. samples from <i>X</i> drawn according to $\mu$		
$D(\mathcal{F},\mathcal{S},\mu)$	Supremum Deviation (SD) of ${\mathcal F}$ on ${\mathcal S}$ (see (1))		
σ	Vector of <i>m</i> independent Rademacher variables		
$\hat{R}\left(\mathcal{F},\mathcal{S} ight)$	Empirical Rademacher Average (ERA) of ${\mathcal F}$ on ${\mathcal S}$ (see (3))		
n	Number of Monte-Carlo trials		
$\hat{R}^n_m(\mathcal{F},\mathcal{S},\boldsymbol{\sigma})$	<i>n</i> -Trials Monte-Carlo Empirical Rademacher Average ( <i>n</i> -MCERA) of $\mathcal{F}$ on $\mathcal{S}$ using $\sigma$ (see (4))		
$\Delta_j(f), \widetilde{\Psi}(f), \Psi_j(f)$	<i>j</i> -discrepancy of $f \in \mathcal{F}$ on $S$ w.r.t. $\sigma$ (see (13)), and upper bounds to it (see (16))		
$\sigma^+_{j,i},\sigma^{j,i}$	Transformed Rademacher variables (see (15))		
I	Alphabet of items		
Ĺ	Pattern language (see Sect. 3.1)		
$TFP(\theta, \mathcal{L})$	Collection of True Frequent Pattern from $\mathcal{L}$ w.r.t. to threshold $\theta \in [0, 1]$ (see (20))		
$B^-(A),B^+(A)$	Negative and positive borders of a collection <i>A</i> of patterns (see Sect. 5)		

# 3 PRELIMINARIES

We now define the most important concepts and results that we use throughout this work. For the reader's convenience, we report the most used notation in Table 1. Let  $\mathcal{F}$  be a class of real valued functions from a domain  $\mathcal{X}$  to the interval  $[a, b] \subset \mathbb{R}$ . We use c to denote |b - a| and z to denote  $\max\{|a|, |b|\}$ . In this work, we focus on a specific class of families (see Sect. 3.1). In pattern mining from transactional datasets,  $\mathcal{X}$  is the set of all possible transactions (or, e.g., sequences). Let  $\mu$  be an *unknown* probability distribution over  $\mathcal{X}$  and the *sample*  $\mathcal{S} = \{s_1, \ldots, s_m\}$  be a bag of m i.i.d. random samples from  $\mathcal{X}$  drawn according to  $\mu$ . We discussed in Sect. 1 how in the pattern mining case, the sample may either be the whole dataset (sampled according to an unknown distribution) or a random sample of a large dataset (more details in Sect. 3.1). For each  $f \in \mathcal{F}$ , we define its

*empirical sample average (or sample mean)*  $\hat{\mathbb{E}}_{S}[f]$  on S and its *expectation*  $\mathbb{E}[f]$  respectively as

$$\hat{\mathbb{E}}[f] \doteq \frac{1}{m} \sum_{s_i \in S} f(s_i) \text{ and } \mathbb{E}[f] \doteq \mathbb{E}\left[\frac{1}{m} \sum_{s_i \in S} f(s_i)\right]$$

In the pattern mining case, the sample mean is the observed interestingness of a pattern, e.g., its frequency (but other measures of interestingness can be modeled as above, as discussed for subgroups by Riondato and Vandin [29]), while the expectation is the unknown exact interestingness that we are interested in approximating, that is, either in the large datasets or w.r.t. the unknown data generating distribution. We are interested in developing tight and fast-to-compute upper bounds to the *supremum deviation* (SD)  $D(\mathcal{F}, \mathcal{S}, \mu)$  of  $\mathcal{F}$  on  $\mathcal{S}$  between the empirical sample average and the expectation *simultaneously* for all  $f \in \mathcal{F}$ , defined as

$$\mathsf{D}(\mathcal{F}, \mathcal{S}, \mu) = \sup_{f \in \mathcal{F}} \left| \hat{\mathbb{E}}[f] - \mathbb{E}[f] \right| \,. \tag{1}$$

The supremum deviation allows to quantify how good the estimates obtained from the samples are. Because  $\mu$  is unknown, it is not possible to compute  $D(\mathcal{F}, \mathcal{S}, \mu)$  exactly. We introduce concepts such as Monte-Carlo Rademacher Average and results to compute such bounds in Sect. 3.2, but first we elaborate on the specific class of families that we are interested in.

#### 3.1 Poset families and patterns

A partially-ordered set, or *poset* is a pair  $(A, \leq)$  where A is a set and  $\leq$  ("precedes") is a binary relation between elements of A that is reflexive, anti-symmetric, and transitive. Examples of posets include the case  $A = \mathbb{N}$  with the obvious "less-than-or-equal-to" ( $\leq$ ) relation, and the powerset of a set of elements with the "subset-or-equal" ( $\subseteq$ ) relation. For any element  $y \in A$ , we call an element  $w \in A$ ,  $w \neq y$  a *descendant* of y (and call y an *ancestor* of w) if  $y \leq w$ . Additionally, if  $y \leq w$  and there is no  $q \in A$ ,  $q \neq y$ ,  $q \neq w$  such that  $y \leq q \leq w$ , then we say that w is a *child* of y and that y is a *parent* of w. For example, the set  $\{0, 2\}$  is a parent of the set  $\{0, 2, 5\}$  and an ancestor of the set  $\{0, 1, 2, 7\}$ , when considering A to be all possible subsets of integers and the  $\subseteq$  relation.

In this work we are interested in posets where A is a family  $\mathcal{F}$  of functions as discussed, and the relation  $\leq$  is the following: for any  $f, g \in \mathcal{F}$ 

$$f \le g \text{ iff } \begin{cases} f(x) \ge g(x) & \text{for every } x \in X \text{ s.t. } f(x) \ge 0\\ f(x) \le g(x) & \text{for every } x \in X \text{ s.t. } f(x) < 0 \end{cases}$$
(2)

This very general but slightly complicated requirement often collapses to much simpler ones in practical cases, as we discuss below. We aim for generality, as our goal is to develop a unifying approach for many pattern mining tasks, for both meanings of "sample", as discussed in Sect. 1. For now, consider for example that requiring  $|f(x)| \ge |g(x)|$  for every  $x \in X$  is a *specialization* of the above more general requirement (see also Fig. 1). The condition in (2) is also different from (but not contrasting) *anti-monotonicity*, which would require  $f(x) \ge g(x)$  for every  $x \in X$ . In particular, for both anti-monotonicity and the condition in (2) to hold, it must be g(x) = f(x) whenever  $f(x) \le 0$ . We assume to have access to a blackbox function children that, given any function  $f \in \mathcal{F}$ , returns the list of children of f according to  $\le$ , and to a blackbox function minimals that, given  $\mathcal{F}$ , returns the satisfy these conditions as *poset families*, even if the conditions are more about the relation  $\le$  than about the family  $\mathcal{F}$ . We now discuss how poset families arise in many pattern mining tasks.

In pattern mining, it is assumed to have a language  $\mathcal{L}$  containing the patterns of potential interest. For example, in itemsets mining [1],  $\mathcal{L}$  is the set of all possible *itemsets*, i.e., all non-empty subsets

124:6

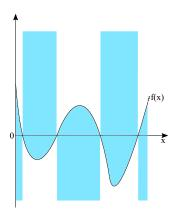


Fig. 1. A graphical explanation of the condition in (2) for functions f and g from  $X = \mathbb{R}^+$ . For the function f shown, the graph of g can be anywhere in the shaded areas (which continue to either  $+\infty$  or  $-\infty$ ).

of an alphabet  $\mathcal{I}$  of *items*, while in sequential pattern mining [2],  $\mathcal{L}$  is the set of sequences, and in subgroup discovery [16],  $\mathcal{L}$  is set by the user as the set of potentially-interesting conditions on the descriptive features. In all these cases, for each pattern  $P \in \mathcal{L}$ , it is possible to define a function  $f_P$ from the domain X, which is the set of all possible *transactions*, i.e., elementary components of the dataset or of the sample, to an appropriate co-domain [a, b], such that  $f_P(x)$  denotes the "value" of the pattern P on the transaction x. For example, for itemsets mining, X is all the subsets of  $\mathcal{I}$ (i.e., all possible transactions), and  $f_P$  maps X to  $\{0, 1\}$  so that  $f_P(x) = 1$  iff  $P \subseteq x$  and 0 otherwise. A consequence of this definition is that  $\hat{\mathbb{E}}_{\mathcal{S}}[f_P]$  is the *frequency* of P in  $\mathcal{S}$ , i.e., the fraction of transactions of  $\mathcal{S}$  that contain the pattern P. A more complex (due to the nature of the patterns) but similar definition would hold for sequential patterns. For the case of *high-utility itemset mining* [13], the value of  $f_P(x)$  would be the utility of P in the transaction x. Thus, in pattern mining, the family  $\mathcal{F}$  is the set of the functions  $f_P$  for every pattern  $P \in \mathcal{L}$ . Similar reasoning also applies to patterns on graphs, such as graphlets [3].

Now that we have defined the set that we are interested in, let's comment on the relation  $\leq$  that, together with the set, forms the poset. In the itemsets case, for any two patterns P' and  $P'' \in \mathcal{L}$ , i.e., for any two functions  $f = f_{P'}$  and  $g = f_{P''} \in \mathcal{F}$ , it holds  $f \leq g$  iff  $P' \subseteq P''$ . For sequences, the *subsequence relation*  $\sqsubseteq$  defines  $\leq$  instead. In all pattern mining tasks, the only minimal element of  $\mathcal{F}$  w.r.t.  $\leq$  is the pattern  $\emptyset$ . Our assumption to have access to the blackboxes children and minimals is therefore very reasonable, because computing these collections is extremely straightforward in all the pattern mining cases we just mentioned and many others.

#### 3.2 Rademacher Averages

Here we present Rademacher averages [4, 17] and related results at the core of statistical learning theory [38]. Our presentation uses the most recent and sharper bounds, and we also introduce new ones (Thm. 3.5, and later Thm. 4.7) that may be of independent interest. For an introduction to statistical learning theory and more details about Rademacher averages, we refer the interested reader to the textbook by Shalev-Shwartz and Ben-David [33]. In this section we consider a generic family  $\mathcal{F}$  from  $\mathcal{X}$  to [a, b], not necessarily a poset family.

A key quantity to study the supremum deviation (SD) from (1) is the *empirical Rademacher* average (ERA)  $\hat{R}(\mathcal{F}, \mathcal{S})$  of  $\mathcal{F}$  on  $\mathcal{S}$  [4, 17], defined as follows. Let  $\boldsymbol{\sigma} = \langle \sigma_1, \ldots, \sigma_m \rangle$  be a collection of *m* i.i.d. Rademacher random variables, i.e., each taking value in  $\{-1, 1\}$  with equal probability.

Leonardo Pellegrina, Cyrus Cousins, Fabio Vandin, and Matteo Riondato

The ERA of  $\mathcal{F}$  on  $\mathcal{S}$  is the quantity

$$\hat{\mathsf{R}}\left(\mathcal{F},\mathcal{S}\right) \doteq \mathop{\mathbb{E}}_{\sigma} \left[ \sup_{f \in \mathcal{F}} \frac{1}{m} \sum_{i=1}^{m} \sigma_i f(s_i) \right] \quad . \tag{3}$$

Computing the ERA  $\hat{\mathbb{R}}(\mathcal{F}, S)$  exactly is often intractable, due to the *expectation* over  $2^m$  possible assignments for  $\sigma$ , and the need to compute a *supremum* for each of these assignments, which precludes many standard techniques for computing expectations. Bounds to the SD are then obtained through efficiently-computable *upper bounds* to the ERA. Massart's lemma [33, Lemma 26.2] gives a *deterministic* upper bound to the ERA that is often very loose. Monte-Carlo estimation allows to obtain an often sharper *probabilistic* upper bound to the ERA. For  $n \ge 1$ , let  $\sigma \in \{-1, 1\}^{n \times m}$  be a  $n \times m$  matrix of i.i.d. Rademacher random variables. The *n*-*Trials Monte-Carlo Empirical Rademacher Average*  $(n-MCERA) \hat{\mathbb{R}}_m^n(\mathcal{F}, S, \sigma)$  of  $\mathcal{F}$  on S using  $\sigma$  is [4]

$$\hat{\mathsf{R}}_{m}^{n}(\mathcal{F}, \mathcal{S}, \boldsymbol{\sigma}) \doteq \frac{1}{n} \sum_{j=1}^{n} \sup_{f \in \mathcal{F}} \frac{1}{m} \sum_{s_{i} \in \mathcal{S}} \boldsymbol{\sigma}_{j,i} f(s_{i}) \quad .$$

$$\tag{4}$$

The *n*-MCERA allows to obtain probabilistic upper bounds to the SD as follows. In Sect. 4.3 we also show a novel improved bound for the special case n = 1 (Thm. 4.7).

THEOREM 3.1. Let  $\eta \in (0, 1)$ . For ease of notation let

$$\tilde{\mathsf{R}} \doteq \hat{\mathsf{R}}_m^n \left(\mathcal{F}, \mathcal{S}, \boldsymbol{\sigma}\right) + 2z \sqrt{\frac{\ln \frac{4}{\eta}}{2nm}} \quad . \tag{5}$$

*With probability at least*  $1 - \eta$  *over the choice of* S *and*  $\sigma$ *, it holds* 

$$\mathsf{D}(\mathcal{F}, \mathcal{S}, \mu) \le 2\tilde{\mathsf{R}} + \frac{\sqrt{c(4m\tilde{\mathsf{R}} + c\ln\frac{4}{\eta})\ln\frac{4}{\eta}}}{m} + \frac{c\ln\frac{4}{\eta}}{m} + c\sqrt{\frac{\ln\frac{4}{\eta}}{2m}} \quad . \tag{6}$$

Before proving Thm. 3.1 we need to introduce some technical results.

THEOREM 3.2 (McDIARMID'S INEQUALITY [19]). Let  $\mathcal{Y} \subseteq \mathbb{R}^{\ell}$ , and let  $g : \mathcal{Y} \to \mathbb{R}$  be a function such that, for each  $i, 1 \leq i \leq \ell$ , there is a nonnegative constant  $c_i$  such that:

$$\sup_{\substack{x_1,\dots,x_\ell,\\x'_i\in\mathcal{X}}} |g(x_1,\dots,x_\ell) - g(x_1,\dots,x_{i-1},x'_i,x_{i+1},\dots,x_\ell)| \le c_i \quad .$$
(7)

Let  $x_1, \ldots, x_\ell$  be  $\ell$  independent random variables taking value in  $\mathbb{R}^\ell$  such that  $\langle x_1, \ldots, x_\ell \rangle \in \mathcal{Y}$ . Then it holds

$$\Pr\left(g(x_1,\ldots,x_\ell)-\mathbb{E}_{\mu}[g]>t\right)\leq e^{-2t^2/C},$$

where  $C = \sum_{i=1}^{\ell} c_i^2$ .

The following result is an application of McDiarmid's inequality to the *n*-MCERA, with constants  $c_i = \frac{2z}{nm}$ .

LEMMA 3.3. Let  $\eta \in (0, 1)$ . Then, with probability at least  $1 - \eta$  over the choice of  $\sigma$ , it holds

$$\hat{\mathsf{R}}\left(\mathcal{F},\mathcal{S}\right) = \mathop{\mathbb{E}}_{\sigma}\left[\hat{\mathsf{R}}_{m}^{n}(\mathcal{F},\mathcal{S},\sigma)\right] \leq \hat{\mathsf{R}}_{m}^{n}(\mathcal{F},\mathcal{S},\sigma) + 2z\sqrt{\frac{\ln\frac{1}{\eta}}{2nm}}$$

The following result gives a probabilistic upper bound to the supremum deviation using the RA and the ERA [20, Thm. 3.11].

ACM Trans. Knowl. Discov. Data., Vol. 16, No. 6, Article 124. Publication date: May 2022.

124:8

MCRapper: Monte-Carlo Rademacher Averages for Poset Families and Approximate Pattern Mining

THEOREM 3.4. Let  $\eta \in (0, 1)$ . Then, with probability at least  $1 - \eta$  over the choice of S, it holds

$$\mathsf{D}(\mathcal{F}, \mathcal{S}, \mu) \le 2\hat{\mathsf{R}}(\mathcal{F}, \mathcal{S}) + \frac{\sqrt{c\left(4m\hat{\mathsf{R}}(\mathcal{F}, \mathcal{S}) + c\ln\frac{3}{\eta}\right)\ln\frac{3}{\eta}}}{m} + \frac{c\ln\frac{3}{\eta}}{m} + c\sqrt{\frac{\ln\frac{3}{\eta}}{2m}} \cdot^{1}$$
(8)

We can now prove Thm. 3.1.

PROOF OF THM. 3.1. Through Lemma 3.3 (using  $\eta$  there equal to  $\eta/4$ ), Thm. 3.4 (using  $\eta$  there equal to  $3\eta/4$ ), and an application of the union bound.

Sharper upper bounds to  $D(\mathcal{F}, \mathcal{S}, \mu)$  than the ones presented in Thm. 3.1 can be obtained with the *n*-MCERA when more information about  $\mathcal{F}$  is available, as we now show in Thm. 3.5. We use this result for a specific pattern mining task in Sect. 5.

THEOREM 3.5. Let v be an upper bound to the variance of every function in  $\mathcal{F}$ , and let  $\eta \in (0, 1)$ . Define the following quantities

$$\rho \doteq \mathsf{R}_{m}^{n}(\mathcal{F}, \mathcal{S}, \sigma) + 2z \sqrt{\frac{\ln \frac{4}{\eta}}{2nm}},$$

$$r \doteq \rho + \frac{1}{2m} \left( \sqrt{c \left( 4m\rho + c \ln \frac{4}{\eta} \right) \ln \frac{4}{\eta}} + c \ln \frac{4}{\eta} \right),$$

$$\varepsilon \doteq 2r + \sqrt{\frac{2 \ln \frac{4}{\eta} \left( v + 4cr \right)}{m}} + \frac{c \ln \frac{4}{\eta}}{3m}.$$
(9)
(10)

Then, with probability at least  $1 - \eta$  over the choice of *S* and  $\sigma$ , it holds

 $\mathsf{D}(\mathcal{F}, \mathcal{S}, \mu) \leq \varepsilon \;\;.$ 

We need the following technical results to show Thm. 3.5.

THEOREM 3.6 (SYMMETRIZATION INEQUALITY [17]). For any family  $\mathcal{F}$  it holds

$$\mathbb{E}_{\mathcal{S}}\left[\sup_{f\in\mathcal{F}}\left(\hat{\mathbb{E}}[f] - \mathbb{E}[f]\right) - 2\hat{\mathsf{R}}(\mathcal{F}, \mathcal{S})\right] \le 0$$

THEOREM 3.7 ([7, THM. 2.3]). Let  $Z = \sup_{f \in \mathcal{F}} (\hat{\mathbb{E}}_{\mathcal{S}}[f] - \mathbb{E}_{\mu}[f])$ . Let  $\gamma \in (0, 1)$ . Then, with probability at least  $1 - \gamma$  over the choice of  $\mathcal{S}$ , it holds

$$Z \leq \mathop{\mathbb{E}}_{\mu}\left[Z\right] + \sqrt{\frac{2\ln\frac{1}{\gamma}\left(v + 2c\,\mathbb{E}_{\mu}\left[Z\right]\right)}{m}} + \frac{c\ln\frac{1}{\gamma}}{3m} \quad . \tag{11}$$

PROOF OF THM. 3.5. Consider the events  $E_1 \doteq \rho \ge \hat{R}(\mathcal{F}, \mathcal{S})$ , and

$$\mathsf{E}_{2} \doteq E_{\mu}[\hat{\mathsf{R}}(\mathcal{F}, \mathcal{S})] \leq \hat{\mathsf{R}}(\mathcal{F}, \mathcal{S}) + \frac{1}{2m} \left( \sqrt{c \left( 4m\rho + c \ln \frac{4}{\eta} \right) \ln \frac{4}{\eta} + c \ln \frac{4}{\eta}} \right)$$

From Lemma 3.3, we know that  $E_1$  holds with probability at least  $1 - \eta/4$  over the choice of S and  $\sigma$ .  $E_2$  is guaranteed to with probability at least  $1 - \eta/4$  over the choice of S [20, (generalization

<sup>&</sup>lt;sup>1</sup>Slightly sharper bounds are possible at the expense of an increased complexity of the terms.

of) Thm. 3.11]. Define the event  $E_3$  as the event in (11) for  $\gamma = \eta/4$  and the event  $E_4$  as the event in (11) for  $\gamma = \eta/4$  and for  $\mathcal{F} = -\mathcal{F}$ . Theorem 3.7 tells us that events  $E_3$  and  $E_4$  hold each with probability at least  $1 - \eta/4$  over the choice of S. Thus, it follows from the union bound that the event  $E = E_1 \cap E_2 \cap E_3 \cap E_4$  holds with probability at least  $1 - \eta$  over the choice of S and  $\sigma$ . Assume for the rest of the proof that the event E holds.

Because E holds, it must be  $r \ge \mathbb{E}_{\mu}[\hat{R}(\mathcal{F}, \mathcal{S})]$ . From this result and Thm. 3.6 we obtain

$$\mathbb{E}_{\mu}\left[\sup_{f\in\mathcal{F}}\left(\hat{\mathbb{E}}_{\mathcal{S}}[f]-\mathbb{E}_{\mu}[f]\right)\right] \leq 2\mathbb{E}_{\mu}[\hat{\mathsf{R}}(\mathcal{F},\mathcal{S})] \leq 2r$$

From here, and again because E, by plugging 2r in place of E[Z] into (11) (for  $\gamma = \eta/4$ ), we obtain that  $\sup_{f \in \mathcal{F}} \left( \hat{\mathbb{E}}_{\mathcal{S}}[f] - \mathbb{E}_{\mu}[f] \right) \leq \varepsilon$ . To show that it also holds

$$\sup_{f \in \mathcal{F}} \left( \underset{\mu}{\mathbb{E}}[f] - \underset{\mathcal{S}}{\hat{\mathbb{E}}}[f] \right) \leq \varepsilon$$

which allows us to conclude that  $D(\mathcal{F}, \mathcal{S}, \mu) \leq \varepsilon$ , we repeat the reasoning above for  $-\mathcal{F}$  and use the fact that  $\hat{R}(\mathcal{F}, \mathcal{S}) = \hat{R}(-\mathcal{F}, \mathcal{S})$ , which is immediate from the definition, thus

$$\rho \ge \hat{\mathsf{R}}(-\mathcal{F}, \mathcal{S}) \text{ and } r \ge E_{\mu}[\hat{\mathsf{R}}(-\mathcal{F}, \mathcal{S})] \quad \text{and} \quad \varepsilon \ge \mathsf{D}(-\mathcal{F}, \mathcal{S}) = \sup_{f \in \mathcal{F}} \left( \hat{\mathbb{E}}[f] - \mathbb{E}[f] \right) \quad . \qquad \Box$$

The bounds in Thms. 3.1 and 3.5 depend on *z*. This dependence can be alleviated as follows. Let  $\mathcal{F}^{\odot}$  denote the *range-centralized* family of functions obtained by shifting every function in  $\mathcal{F}$  by a + c/2, i.e.,

$$\mathcal{F}^{\odot} = \left\{ g : g(x) = f(x) - a - \frac{c}{2} \text{ for } x \in \mathcal{X} \text{ and } f \in \mathcal{F} \right\} \quad .$$
(12)

We can use  $\hat{R}_m^n(\mathcal{F}^{\odot}, \mathcal{S}, \sigma)$  in place of  $\hat{R}_m^n(\mathcal{F}, \mathcal{S}, \sigma)$  in the above theorems. The results still hold for  $D(\mathcal{F}, \mathcal{S}, \mu)$  because the SD is invariant to shifting, but the bounds to the SD improve since the corresponding *z* for the range-centralized family is c/2, which is smaller than the one for  $\mathcal{F}$ . Cousins and Riondato [9] recently introduced refined bounds that make use of *empirical* centralization, rather than *range* centralization as we do here.

While we have not considered the improved bounds mentioned above and in Section 2 for ease of presentation, our algorithms can make use of them in place of Thm. 3.5, and can also benefit of any future result in probabilistic tail bounds for the SD that employ the Rademacher average.

#### 4 MCRAPPER

We now describe and analyze our algorithm MCRAPPER to efficiently compute the *n*-MCERA (see (4)) for a family  $\mathcal{F}$  with a binary relation  $\leq$  satisfying (2) (i.e., a poset family) and the blackbox functions children and minimals described in Sect. 3.1.

#### 4.1 Discrepancy bounds

For  $j \in \{1, ..., n\}$ , we denote as the *j*-discrepancy  $\Delta_j(f)$  of  $f \in \mathcal{F}$  on  $\mathcal{S}$  w.r.t.  $\sigma$  the quantity

$$\Delta_j(f) \doteq \sum_{s_i \in \mathcal{S}} \sigma_{j,i} f(s_i) \quad .$$
(13)

The *j*-discrepancy is not an *anti-monotonic function*, in the sense that it does not necessarily hold that  $\Delta_j(f) \ge \Delta_j(g)$  for every descendant *g* of  $f \in \mathcal{F}$ . As an example, consider *f* being the constant 1 and *g* being the constant 0, then, for some choice of  $\sigma$ ,  $\Delta_j(f)$  is negative, while  $\Delta_j(g)$  is always 0.

ACM Trans. Knowl. Discov. Data., Vol. 16, No. 6, Article 124. Publication date: May 2022.

MCRapper: Monte-Carlo Rademacher Averages for Poset Families and Approximate Pattern Mining

Clearly, it holds

$$\hat{\mathsf{R}}_{m}^{n}(\mathcal{F}, \mathcal{S}, \boldsymbol{\sigma}) = \frac{1}{nm} \sum_{j=1}^{n} \sup_{f \in \mathcal{F}} \Delta_{j}(f) \quad .$$
(14)

A naïve computation of the *n*-MCERA would require enumerating *all* the functions in  $\mathcal{F}$  and computing their *j*-discrepancies,  $1 \leq j \leq n$ , in order to find each of the *n* suprema. We now present novel easy-to-compute *upper bounds*  $\widetilde{\Psi}(f)$  and  $\Psi_j(f)$  to  $\Delta_j(f)$  such that  $\widetilde{\Psi}(f) \geq \Delta_j(g)$  and  $\Psi_j(f) \geq \Delta_j(g)$  for every  $g \in d(f)$ , where d(f) denote the set of the *descendants* of f w.r.t.  $\leq$ . This key property (which is a generalization of *anti-monotonicity* to poset families) allows us to derive efficient algorithms for computing the *n*-MCERA *exactly* without enumerating *all* the functions in  $\mathcal{F}$ . Such algorithms take a branch-and-bound approach using the upper bounds to  $\Delta_j(f)$  to prune large portions of the search space (see Sect. 4.2).

For every  $j \in \{1, ..., n\}$  and  $i \in \{1, ..., m\}$ , let

$$\boldsymbol{\sigma}_{j,i}^{+} \doteq \begin{cases} 1 & \text{if } \boldsymbol{\sigma}_{j,i} = 1, \\ 0 & \text{otherwise} \end{cases} \quad \text{and} \quad \boldsymbol{\sigma}_{j,i}^{-} \doteq \begin{cases} 1 & \text{if } \boldsymbol{\sigma}_{j,i} = -1 \\ 0 & \text{otherwise} \end{cases}$$
(15)

and for every  $f \in \mathcal{F}$  and  $x \in \mathcal{X}$ , define the functions

 $f^+(x) \doteq \max\{f(x), 0\}$  and  $f^-(x) \doteq \min\{f(x), 0\}$ .

It holds  $f^+(x) \ge 0$  and  $f^-(x) \le 0$  for every  $f \in \mathcal{F}$  and  $x \in \mathcal{X}$ . For every  $j \in \{1, ..., n\}$  and  $f \in \mathcal{F}$ , define

$$\widetilde{\Psi}(f) \doteq \sum_{s_i \in \mathcal{S}} |f(s_i)| \quad \text{and} \quad \Psi_j(f) \doteq \sum_{s_i \in \mathcal{S}} \sigma_{j,i}^+ f^+(s_i) - \sum_{s_i \in \mathcal{S}} \sigma_{j,i}^- f^-(s_i) \quad .$$
(16)

Computationally, these quantities are extremely straightforward to obtain. Both  $\widetilde{\Psi}(f)$  and  $\Psi_j(f)$  are upper bounds to  $\Delta_j(f)$  and to  $\Delta_j(g)$  for every  $g \in d(f)$ .

THEOREM 4.1. For any  $f \in \mathcal{F}$  and  $j \in \{1, ..., n\}$ , it holds

$$\max\left\{\Delta_j(g) : g \in \mathsf{d}(f) \cup \{f\}\right\} \le \Psi_j(f) \le \widetilde{\Psi}(f) \ .$$

PROOF. It is immediate from the definitions of  $\Psi(f)$  and  $\Psi_j(f)$  in (16) that  $\Psi_j(f) \leq \Psi(f)$ , so we can focus on  $\Psi_j(f)$ . We start by showing that  $\Delta_j(f) \leq \Psi_j(f)$ . It holds

$$\begin{aligned} \Delta_{j}(f) &= \\ \sum_{s_{i} \in S} \sigma_{j,i}^{+} f^{+}(s_{i}) - \sum_{s_{i} \in S} \sigma_{j,i}^{-} f^{-}(s_{i}) - \sum_{s_{i} \in S} \sigma_{j,i}^{-} f^{+}(s_{i}) + \sum_{s_{i} \in S} \sigma_{j,i}^{+} f^{-}(s_{i}) \\ &\leq \sum_{s_{i} \in S} \sigma_{j,i}^{+} f^{+}(s_{i}) - \sum_{s_{i} \in S} \sigma_{j,i}^{-} f^{-}(s_{i}) = \Psi_{j}(f) \end{aligned}$$

where the inequality comes from the fact that  $\sum_{s_i \in S} \sigma_{i,i}^- f^+(s_i) \ge 0$ , and  $\sum_{s_i \in S} \sigma_{i,i}^+ f^-(s_i) \le 0$ .

To prove that  $\Delta_j(g) \leq \Psi_j(f)$  for every  $g \in d(f)$ , it is sufficient to show that  $\Psi_j(g) \leq \Psi_j(f)$  holds for every such g, since we just showed that  $\Delta_j(g) \leq \Psi_j(g)$  is true for any  $g \in \mathcal{F}$ . It holds  $f \leq g$ , so from the definition of the relation  $\leq$  in (2), we get

$$\Psi_j(g) = \sum_{s_i \in \mathcal{S}} \sigma_{j,i}^+ g^+(s_i) - \sum_{s_i \in \mathcal{S}} \sigma_{j,i}^- g^-(s_i)$$
  
$$\leq \sum_{s_i \in \mathcal{S}} \sigma_{j,i}^+ f^+(s_i) - \sum_{s_i \in \mathcal{S}} \sigma_{j,i}^- f^-(s_i) = \Psi_j(f)$$

which completes our proof.

124:11

The bounds we derived in this section are *deterministic*. An interesting direction for future research is how to obtain sharper *probabilistic* bounds.

#### 4.2 Algorithms

We now use the discrepancy bounds  $\Psi(\cdot)$  and  $\Psi_j(\cdot)$  from Sect. 4.1 in our algorithm MCRAPPER for computing the exact *n*-MCERA. As the real problem is usually not to only compute the *n*-MCERA but to actually compute an upper bound to the SD, our description of MCRAPPER includes this final step. By including this step we can also fairly compare MCRAPPER with existing algorithms that use *deterministic* bounds to the ERA to compute an upper bound to the SD (see also Sect. 6).

MCRAPPER offers probabilistic guarantees on the quality of the bound to the SD it computes (proof deferred to after the presentation).

THEOREM 4.2. Let  $\delta \in (0, 1)$ . With probability at least  $1 - \delta$  over the choice of S and of  $\sigma$ , the value  $\varepsilon$  returned by MCRAPPER is such that  $D(\mathcal{F}, S, \mu) \leq \varepsilon$ .

The pseudocode of MCRAPPER is presented in Alg. 1. The division in functions is useful for reusing parts of the algorithm in later sections (e.g., Alg. 3). After having sampled the  $n \times m$  matrix  $\sigma$  of i.i.d. Rademacher random variables (line 1), the algorithm calls the function getSupDevBound with appropriate parameters, which in turn calls the function getNMCERA, the real heart of the algorithm. This function computes the *n*-MCERA  $\hat{R}_m^n(\mathcal{F}, \mathcal{S}, \sigma)$  by exploring and pruning the search space (i.e.,  $\mathcal{F}$ ) according to the order of the elements in the priority queue Q (line 8). One possibility is to explore the space in Breadth-First-Search order (so Q is just a FIFO queue), while another is to use the upper bound  $\tilde{\Psi}(f)$  as the priority, with the top element in the queue being the one with maximum priority among those in the queue. Other orders are possible, but we assume that the order is such that all parents of a function are explored before the function, which is reasonable to ensure maximum pruning, and is satisfied by the two mentioned orders. We assume that the priority queue also has a method delete(e) to delete an element e in the queue. This requirement could be avoided with some additional book-keeping, but it simplifies the presentation of the algorithm.

The algorithm maintains in the variables  $v_j$ ,  $j \in \{1, ..., n\}$ , the currently best available lower bound to the quantity  $\sup_{f \in \mathcal{F}} \Delta_j(f)$  (see (14)). Initially, these variables are all set to -zm, the lowest possible value of a discrepancy (line 9). MCRAPPER also maintains a dictionary  $\mathcal{J}$  (line 10), initially empty, whose keys will be elements of  $\mathcal{F}$  and the values are subsets of  $\{1, ..., n\}$ . The value associated to a key f in the dictionary is a superset of the set of values  $j \in \{1, ..., n\}$  for which  $\widetilde{\Psi}(f) \geq v_i$ , i.e., for which f or one of its descendants may be the function attaining the supremum j-discrepancy among all the functions in  $\mathcal{F}$  (see (14)). A function and all its descendants are pruned when this set is the empty set. The set of keys of the dictionary  $\mathcal{J}$  is, at all times, the set of all and only the functions in  $\mathcal{F}$  that have ever been added to Q. The last data structure is the set H(line 11), initially empty, which will contain pruned elements of  $\mathcal{F}$ , in order to avoid visiting either them or their descendants.

MCRAPPER populates Q and  $\mathcal{J}$  by inserting into them the minimal elements of  $\mathcal{F}$  w.r.t.  $\leq$  (line 12), using the set  $\{1, \ldots, n\}$  as the value for each of these keys in the dictionary  $\mathcal{J}$ . It then enters a loop that keeps iterating as long as there are elements in Q (line 15). The top element f of Q is extracted at the beginning of each iteration (line 16). A set Y, initially empty, is created to maintain a superset of the set of values  $j \in \{1, \ldots, n\}$  for which a child of f may be the function attaining the supremum j-discrepancy among all the functions in  $\mathcal{F}$  (see (14)). The algorithm then iterates over the elements  $j \in \mathcal{J}[f]$  s.t.  $\tilde{\Psi}(f)$  is greater than  $v_j$  (line 18). The elements for which  $\tilde{\Psi}(f) < v_j$ can be ignored because f and its descendants can not attain the supremum of the j-discrepancy in this case, thanks to Thm. 4.1. Computing  $\tilde{\Psi}(f)$  is straightforward and can be done even faster if one keeps a frequent-pattern tree or a similar data structure to avoid having to scan S all the times, Algorithm 1: MCRAPPER

**Input:** Poset family  $\mathcal{F}$ , sample  $\mathcal{S}$  of size  $m, \delta \in (0, 1), n \geq 1$ **Output:** Upper bound to  $D(\mathcal{F}, \mathcal{S}, \mu)$  with probability  $\geq 1 - \delta$ . 1  $\sigma \leftarrow \operatorname{draw}(m, n)$ 2  $\varepsilon \leftarrow \text{getSupDevBound}(\mathcal{F}, \mathcal{S}, \delta, \sigma)$ 3 return ε **Function** getSupDevBound( $\mathcal{F}, \mathcal{S}, \delta, \sigma$ ): 4  $\tilde{\mathsf{R}} \leftarrow \texttt{getNMCERA}(\mathcal{F}, \mathcal{S}, \boldsymbol{\sigma}) + 2z \sqrt{\frac{\ln(4/\delta)}{2nm}}$ 5 **return** *r.h.s.* of (6) using  $\eta = \delta$ 6 **Function** getNMCERA( $\mathcal{F}, \mathcal{S}, \sigma$ ): 7  $Q \leftarrow$  empty priority queue 8 **foreach**  $j \in \{1, \ldots, n\}$  **do**  $v_i \leftarrow -zm$ 9  $\mathcal{J} \leftarrow$  empty dictionary from  $\mathcal{F}$  to subsets of  $\{1, \ldots, n\}$ 10  $H \leftarrow \emptyset$ 11 for each  $f \in \min(\mathcal{F})$  do 12 Q.push(f)13  $\mathcal{J}[f] \leftarrow \{1, \ldots, n\}$ 14 while Q is not empty do 15  $f \leftarrow Q.pop()$ 16  $Y \leftarrow \emptyset$ 17 foreach  $j \in \mathcal{J}[f]$  s.t.  $\Psi(f) \ge v_j$  do 18 if  $\Psi_i(f) \ge v_i$  then 19  $v_i \leftarrow \max\{v_i, \Delta_i(f)\}$ 20  $Y \leftarrow Y \cup \{j\}$ 21 **foreach**  $q \in \text{children}(f) \setminus H$  **do** 22 if  $g \in \mathcal{J}$  then  $N \leftarrow \mathcal{J}[g] \cap Y$  else  $N \leftarrow Y$ 23 if  $N = \emptyset$  then 24  $H \leftarrow H \cup \{g\}$ 25 if  $q \in \mathcal{J}$  then Q.delete(g) 26 else 27 if  $q \notin \mathcal{J}$  then Q.push(q) 28  $\mathcal{J}[g] \leftarrow N$ 29 return  $\frac{1}{nm} \sum_{j=1}^{n} v_j$ 30

but we do not discuss this case for ease of presentation. For each value j that satisfies the condition on line 18, the algorithm computes  $\Delta_j(f)$  and updates  $v_j$  to this value if larger than the current value of  $v_j$  (line 20), to maintain the invariant that  $v_j$  stores the highest value of j-discrepancy seen so far (this invariant, together with the one maintained by the pruning strategy, is at the basis of the correctness of MCRAPPER, see the proof of Lemma 4.3). Finally, j is added to the set Y (line 21), as it may still be the case that a descendant of f has j-discrepancy higher than  $v_j$ . The algorithm then iterates over the children of f that have not been pruned, i.e., those not in H (line 22). If the child g is such that there is a key g in  $\mathcal{J}$  (because before f we visited another parent of g), then let N be  $\mathcal{J}[g] \cap Y$ , otherwise, let N be Y. The set N is a superset of the indices j s.t. g may attain the supremum j-discrepancy. Indeed, for a value j to have this property, it is *necessary* that  $\Psi_j(f) \ge v_j$  for every parent f of j (where the value of  $v_j$  in this expression is the one that  $v_j$  had when f was visited). If  $N = \emptyset$ , then g and all its descendants can be pruned, which is achieved by adding g to H (line 25) and removing g from Q if it is a key  $\mathcal{J}$  (line 26). When  $N \neq \emptyset$ , first g is added to Q (with the appropriate priority depending on the ordering of Q) if it did not belong to  $\mathcal{J}$  yet (line 28), and then  $\mathcal{J}[g]$  is set to N (line 29). This operation completes the current loop iteration starting at line 15.

Once Q is empty, the loop ends and the function getNMCERA returns the sum of the values  $v_j$  divided by  $n \cdot m$ . The returned value is summed to an appropriate term to obtain  $\tilde{R}$  (line 5), which is used to compute the return value  $\varepsilon$  of the function getSupDevBound using (6) with  $\eta = \delta$  (line 6). This value  $\varepsilon$  is returned by MCRAPPER when it terminates (line 2).

The following result is at the core of the correctness of MCRAPPER.

LEMMA 4.3. getNMCERA( $\mathcal{F}, \mathcal{S}, \sigma$ ) returns the value  $\hat{\mathsf{R}}_m^n(\mathcal{F}, \mathcal{S}, \sigma)$ .

**PROOF.** For  $j \in \{1, ..., n\}$ , let  $h_j$  be any of the functions attaining the supremum in  $\sup_{f \in f} \Delta_j(f)$ . We need to show that the algorithm updates  $v_j$  on line 20 of Alg. 1 using  $\Delta_j(h_j)$  at some point during its execution. We focus on a single j, as the proof is the same for any value of j.

It is evident from the description of the algorithm that  $v_j$  is always only set to values of  $\Delta_j(g)$ , and since  $h_j$  has the maximum of these values,  $v_j$  will be, at any point in the execution of the algorithm less than or equal to  $\Delta_j(h_j)$ . Let's call this fact  $F_1$ . Thus, if the algorithm ever hits line 20 with  $f = h_j$ , then we can be sure that the value stored in  $v_j$  will be  $\Delta_j(h_j)$ , and this variable will never take an higher value. From fact  $F_1$  and Thm. 4.1 we also have that at any point in time it must be  $v_j \leq \Psi_j(h_j) \leq \widetilde{\Psi}(h_j)$ , so the conditions on lines 19 and 18 are definitively satisfied, so the question is now whether  $j \in \mathcal{J}[h_j]$  and whether there is an iteration of the **while** loop of line 15 for which  $f = h_j$ .

It holds from Thm. 4.1 that it must be  $\Delta_j(h_j) \leq \Psi_j(g) \leq \widetilde{\Psi}(g)$  for every ancestor g of  $h_j$ . From this fact and from fact  $F_1$  then it holds that at any point in time it must hold  $v_j\Psi_j(g) \leq \widetilde{\Psi}(g)$  for every such ancestor g of  $h_j$ . Thus, the value j is always added to the set Y at every iteration of the **while** loop of line 15 for which f is an ancestor of  $h_j$ . Let's call this fact  $F_2$ . Thus, as long as no ancestor of  $h_j$  is pruned or  $h_j$  itself is pruned, j is guaranteed to be in  $\mathcal{J}[h_j]$ . But from fact  $F_2$  and from the fact that j belongs to  $\mathcal{J}[f]$  for all the ancestors of  $h_j$  that are in minimals(f) (line 14), then j must belong to the set N computed on line 23 for all ancestors of  $h_j$ , thus N is never empty and therefore no ancestor of  $h_j$  is ever pruned and neither is f and we are guaranteed that  $h_j$  is added to Q on line 28 when the first of its parents is visited. Thus, there is an iteration of the **while** loop of line 15 that has  $f = h_j$ , and because of what we discussed above, then it will be the case that  $v_j = \Delta_j(h_j)$  and our proof is complete.

The proof of Thm. 4.2 is then just an application of Lemma 4.3 and Thm. 3.1 (with  $\eta = \delta$ ), as the value  $\varepsilon$  returned by MCRAPPER is computed according to (6).

4.2.1 Limiting the exploration of the search space. Despite the very efficient pruning strategy made possible by the upper bounds to the *j*-discrepancy, MCRAPPER may still need to explore a large fraction of the search space, with negative impact on the running time. We now present a "hybrid" approach that limits this exploration, while still ensuring the guarantees from Thm. 4.2.

Let  $\beta$  be any positive value and define

$$\mathcal{G}(\mathcal{S},\beta) \doteq \left\{ f \in \mathcal{F} : \frac{1}{m} \sum_{i=1}^{m} (f(s_i))^2 \ge \beta \right\},$$

ACM Trans. Knowl. Discov. Data., Vol. 16, No. 6, Article 124. Publication date: May 2022.

and  $\mathcal{K}(\mathcal{S},\beta) = \mathcal{F} \setminus \mathcal{G}(\mathcal{S},\beta)$ . In the case of itemsets mining,  $\mathcal{G}(\mathcal{S},\beta)$  would be the set of frequent itemsets w.r.t.  $\beta \in [0,1]$ , as  $(f(s_i))^2 = f(s_i)$  in this case.

The following result is a consequence of Hoeffding's inequality and a union bound over  $n \cdot |\mathcal{K}(S,\beta)|$  events.

LEMMA 4.4. Let  $\eta \in (0, 1)$ . Then, with probability at least  $1 - \eta$  over the choice of  $\sigma$ , it holds that simultaneously for every  $j \in \{1, ..., n\}$ ,

$$\hat{\mathsf{R}}_{m}^{1}(\mathcal{K}(\mathcal{S},\beta),\mathcal{S},\sigma_{j}) \leq \sqrt{\frac{2\beta\log\left(\frac{n|\mathcal{K}(\mathcal{S},\beta)|}{\eta}\right)}{m}} \quad .$$
(17)

The following is an immediate consequence of the above and the definition of *n*-MCERA.

THEOREM 4.5. Let  $\eta \in (0, 1)$ . Then with probability  $\geq 1 - \eta$  over the choice of  $\sigma$ , it holds

$$\begin{split} \hat{\mathsf{R}}_{m}^{n}(\mathcal{F},\mathcal{S},\boldsymbol{\sigma}) &= \frac{1}{n} \sum_{j=1}^{n} \max\left\{ \hat{\mathsf{R}}_{m}^{1}(\mathcal{G}(\mathcal{S},\boldsymbol{\beta}),\mathcal{S},\boldsymbol{\sigma}_{j}), \hat{\mathsf{R}}_{m}^{1}(\mathcal{K}(\mathcal{S},\boldsymbol{\beta}),\mathcal{S},\boldsymbol{\sigma}_{j}) \right\} \\ &\leq \frac{1}{n} \sum_{j=1}^{n} \max\left\{ \hat{\mathsf{R}}_{m}^{1}(\mathcal{G}(\mathcal{S},\boldsymbol{\beta}),\mathcal{S},\boldsymbol{\sigma}_{j}), \sqrt{\frac{2\beta \log\left(\frac{n|\mathcal{K}(\mathcal{S},\boldsymbol{\beta})|}{\eta}\right)}{m}} \right\} \; . \end{split}$$

The result of Thm. 4.5 is especially useful in situations when it is possible to compute efficiently reasonable upper bounds on the cardinality of  $\mathcal{K}(S,\beta)$ , possibly using information from S (but not  $\sigma$ ). For the case of pattern mining, these bounds are often easy to obtain: e.g., in the case of itemsets, it holds  $|\mathcal{K}(S,\beta)| \leq \sum_{s_i \in S} 2^{|s_i|}$ , where  $|s_i|$  is the number of items in the transaction  $s_i$ . It may be possible to derive much stricter bounds at the expense of complexity in their computation and their presentation. For these reasons, we do not further explore such approaches, but it could be an interesting direction for future work, possibly with other applications.

Combining these observations with MCRAPPER may lead to a significant speed-up thanks to the fact that MCRAPPER would be exploring only (a subset of)  $\mathcal{G}(\mathcal{S},\beta)$  instead of (a subset of) the entire search space  $\mathcal{F}$ , at the cost of computing an *upper bound* to  $\hat{R}_m^n(\mathcal{F}, \mathcal{S}, \sigma_j)$ , rather than its exact value (the upper bound can still be used for computing an upper bound to the SD). We study this trade-off, which is governed by the choice of  $\beta$ , experimentally in Sect. 6.3.

We now describe this variant MCRAPPER-H of MCRAPPER, presented in Alg. 2. MCRAPPER-H accepts in input the same parameters of MCRAPPER, but also the parameters  $\beta$  and  $\gamma < \delta$ , which controls the confidence of the probabilistic bound from Thm. 4.5. After having drawn  $\sigma$ , MCRAPPER-H computes the upper bound to  $|\mathcal{K}(S,\beta)|$  (line 3), and calls the function getNMCERA( $\mathcal{G}(S,\beta), S, \sigma$ ) (line 2), slightly modified w.r.t. the one on line 30 of Alg. 1 so it returns the set of *n* values  $\{v_1, \ldots, v_n\}$  instead of their average. Then, MCRAPPER-H computes  $\tilde{R}$  using the r.h.s. of (17) and returns the bound to the SD obtained from the r.h.s. of (6) with  $\eta = \delta - \gamma$ .

The correctness of MCRAPPER-H, i.e., the fact that it offers the same properties as MCRAPPER from Thm. 4.2, follows from Thms. 3.1, 4.2 and 4.5, and an application of the union bound.

Once again, considering the *n*-MCERA  $\hat{R}_m^n(\mathcal{F}^{\circ}, \mathcal{S}, \sigma)$  of the centralized family  $\mathcal{F}^{\circ}$  in place of that of  $\mathcal{F}$  allow us to use smaller constants when computing bounds to the SD D( $\mathcal{F}, \mathcal{S}, \mu$ ) (see end of Sect. 3.2). The following is a variant of Thm. 4.5 for bounding  $\hat{R}_m^n(\mathcal{F}^{\circ}, \mathcal{S}, \sigma)$ , and can be used in place of Thm. 4.5 in MCRAPPER-H.

THEOREM 4.6. Let  $\eta \in (0, 1)$ . Then with probability  $\geq 1 - \eta$  over the choice of  $\sigma$ , it holds

$$\hat{\mathsf{R}}_{m}^{n}\left(\mathcal{F}^{\odot}, \mathcal{S}, \boldsymbol{\sigma}\right) \leq \frac{1}{n} \sum_{j=1}^{n} \max\left\{ \hat{\mathsf{R}}_{m}^{1}(\mathcal{G}(\mathcal{S}, \beta), \mathcal{S}, \boldsymbol{\sigma}_{j}), \sqrt{\frac{2\beta \log\left(\frac{n|\mathcal{K}(\mathcal{S}, \beta)|}{\eta}\right)}{m}}\right\} - \frac{1}{n} \sum_{j=1}^{n} \frac{1}{m} \sum_{s_{i} \in \mathcal{S}} \boldsymbol{\sigma}_{j, i}\left(a + \frac{c}{2}\right).$$

**PROOF.** From the definition of *n*-MCERA and of  $\mathcal{F}^{\odot}$ , it holds

$$\begin{split} \hat{\mathsf{R}}_{m}^{n}\left(\mathcal{F}^{\odot},\mathcal{S},\boldsymbol{\sigma}\right) &= \frac{1}{n}\sum_{j=1}^{n}\sup_{f\in\mathcal{F}}\frac{1}{m}\sum_{s_{i}\in\mathcal{S}}\boldsymbol{\sigma}_{j,i}\left(f(s_{i})-a-\frac{c}{2}\right) \\ &= \frac{1}{n}\sum_{j=1}^{n}\sup_{f\in\mathcal{F}}\left\{\frac{1}{m}\left(\sum_{s_{i}\in\mathcal{S}}\boldsymbol{\sigma}_{j,i}f(s_{i})-\sum_{s_{i}\in\mathcal{S}}\boldsymbol{\sigma}_{j,i}\left(a+\frac{c}{2}\right)\right)\right\} \\ &= \frac{1}{n}\sum_{j=1}^{n}\left\{\sup_{f\in\mathcal{F}}\left\{\frac{1}{m}\sum_{s_{i}\in\mathcal{S}}\boldsymbol{\sigma}_{j,i}f(s_{i})\right\}-\frac{1}{m}\sum_{s_{i}\in\mathcal{S}}\boldsymbol{\sigma}_{j,i}\left(a+\frac{c}{2}\right)\right\} \\ &= \hat{\mathsf{R}}_{m}^{n}\left(\mathcal{F},\mathcal{S},\boldsymbol{\sigma}\right)-\frac{1}{n}\sum_{j=1}^{n}\frac{1}{m}\sum_{s_{i}\in\mathcal{S}}\boldsymbol{\sigma}_{j,i}\left(a+\frac{c}{2}\right). \end{split}$$

The thesis then follows by applying Thm. 4.5 to the r.h.s.

#### Algorithm 2: MCRAPPER-H

**Input:** Poset family  $\mathcal{F}$ , sample S of size  $m, \delta \in (0, 1), \beta \in [0, z^2], \gamma \in (0, \delta)$  **Output:** Upper bound to  $D(\mathcal{F}, S, \mu)$  with prob.  $\geq 1 - \delta$ .  $\sigma \leftarrow draw(m, n)$  $\{v_1, \ldots, v_n\} \leftarrow getNMCERA(\mathcal{G}(S, \beta), S, \sigma)$  // Modified w.r.t. Alg. 1. See text.  $\omega \leftarrow$  upper bound to  $|\mathcal{K}(S, \beta)|$  $\tilde{R} \leftarrow \frac{1}{n} \sum_{j=1}^{n} \max\left\{\frac{v_j}{m}, \sqrt{\frac{2\beta \log\left(\frac{n\omega}{\gamma}\right)}{m}}\right\} + 2z\sqrt{\frac{\ln\left(\frac{4}{\delta-\gamma}\right)}{2nm}}$ **return** *r.h.s.* of (6) using  $\eta = \delta - \gamma$ 

It is not necessary to choose  $\beta$  a-priori, as long as it is chosen without using any information that depends on  $\sigma$ . In situations where deciding  $\beta$  a-priori is not easy, one may define instead, for a given value of k set by the user, the quantity  $\beta_k$  defined as

$$\beta_k \doteq \min \{ \beta : |\mathcal{G}(\mathcal{S}, \beta)| \le k \}.$$

When the queue Q (line 8 of Alg. 1) is sorted by decreasing value of  $\sum_{i=1}^{n} (f(s_i))^2$ , the value k is the maximum number of nodes the branch-and-bound search in getNMCERA may enumerate. Obtaining more refined bounds than Thm. 4.5 is an interesting research direction.

ACM Trans. Knowl. Discov. Data., Vol. 16, No. 6, Article 124. Publication date: May 2022.

124:16

#### **4.3** Improved bounds for n = 1

For the special case of n = 1, it is possible to derive a better bound to the SD than the one presented in Thm. 3.1. This result is new and of independent interest because it holds for *any* family  $\mathcal{F}$ .

THEOREM 4.7. Let  $\eta \in (0, 1)$ . With probability at least  $1 - \eta$  over the choice of S and  $\sigma$ , it holds that

$$\mathsf{D}(\mathcal{F}, \mathcal{S}, \mu) \le 2\hat{\mathsf{R}}_m^1 \left( \mathcal{F}^{\odot}, \mathcal{S}, \sigma \right) + 3c \sqrt{\frac{\ln \frac{2}{\eta}}{2m}} \quad . \tag{18}$$

PROOF. Consider the event

$$\mathsf{E}_{1} \doteq \sup_{g \in \mathcal{F}^{\odot}} \left( \hat{\mathbb{E}}[g] - \mathbb{E}_{\mu}[g] \right) \le 2\hat{\mathsf{R}}_{m}^{1}(\mathcal{F}^{\odot}, \mathcal{S}, \sigma) + 3c\sqrt{\frac{\ln \frac{2}{\eta}}{2m}} \quad .$$

$$\tag{19}$$

We now show that this event holds with probability at least  $1 - \eta/2$  over the choices of S and  $\sigma$ , and then we use this fact to obtain the thesis with some additional steps.

Using linearity of expectation and the fact that the *n*-MCERA is an unbiased estimator for the ERA (i.e., its expectation is the ERA), we can rewrite the symmetrization inequality (Thm. 3.6) as

$$\mathbb{E}_{\mathcal{S},\boldsymbol{\sigma}}\left[\sup_{g\in\mathcal{F}^{\odot}}\left(\hat{\mathbb{E}}_{\mathcal{S}}[g]-\mathbb{E}_{\mu}[g]\right)-2\hat{\mathsf{R}}_{m}^{1}(\mathcal{F}^{\odot},\mathcal{S},\boldsymbol{\sigma})\right]\leq 0 \ .$$

The argument of the (outer) expectation on the l.h.s. can be seen as a function h of the m pairs of r.v.'s  $(\sigma_{1,1}, s_1), \ldots, (\sigma_{1,m}, s_m)$ . Fix any possible assignment v' of values to these pairs. Consider now a second assignment v'' obtained from v' by changing the value of *any of the pairs* with any other value in  $\{-1, 1\} \times X$ . We want to show that it holds  $|h(v') - h(v'')| \leq 3^c/m$ .

We separately handle the SD and the 1-MCERA, as both depend on the values of the assignment of values to the pairs. The SD does not depend on  $\sigma_{1,\cdot}$ , and in the argument of the supremum, changing any  $s_j$  impacts a single summand of the empirical mean  $\hat{\mathbb{E}}_S[g]$ , with maximal change when  $g(s_j)$  goes from -c/2 to c/2 (or vice versa), thus the SD itself changes by no more than c/m.

We now consider the 1-MCERA, and assume that the pair changing value is  $(\sigma_{1,j}, s_j)$ . Then the only term of the 1-MCERA sum that changes is the *j*-th term. If only the first component of the pair changes value (i.e.,  $\sigma_{1,j}$  goes from 1 to -1 or vice versa, i.e., from  $\sigma_{1,j}$  to  $-\sigma_{1,j}$ ), then the *j*-th term in the 1-MCERA sum cannot change by more than *c*, because it holds  $\sigma_{1,j}g(s_j) \in [-c/2, c/2]$ , thus  $-\sigma_{1,j}g(s_j)$  also belongs to this interval, and it must be  $|\sigma_{1,j}g(s_j) - (-\sigma_{1,j}g(s_j))| \leq c$ . If only the second component of the pair changes value (i.e.,  $s_j$  changes value to  $\bar{s}_j$ ), then the *j*-th term in the 1-MCERA sum cannot change by more than *c*, because each function  $g \in \mathcal{F}^{\odot}$  goes from *X* to [-c/2, c/2], and it must be  $|\sigma_{1,j}g(s_j) - \sigma_{i,j}g(\bar{s}_j)| \leq c$ . Consider now the final case where both  $\sigma_{1,j}$  and  $s_j$  change value. We have once again  $|\sigma_{1,j}g(s_j) - (-\sigma_{1,j}g(\bar{s}_j))| \leq c$ .

By adding the maximum change in the SD (i.e., c/m) and the maximum change in *twice* the 1-MCERA (i.e.,  $2^{c}/m$ ), we can conclude that function *h* satisfies the requirements of McDiarmid's inequality (Thm. 3.2) with constants  $3^{c}/m$ , and obtain that event E<sub>1</sub> from (19) holds with probability at least  $1 - \eta/2$ .

Let  $-\mathcal{F}^{\odot}$  represent the family of functions containing -g for each  $g \in \mathcal{F}^{\odot}$ . Consider the event

$$\mathsf{E}_{2} \doteq \sup_{g \in -\mathcal{F}^{\circ}} \left( \hat{\mathbb{E}}[g] - \mathbb{E}[g] \right) \leq 2\hat{\mathsf{R}}_{m}^{1}(-\mathcal{F}^{\circ}, \mathcal{S}, -\sigma) + 3c\sqrt{\frac{\ln \frac{2}{\eta}}{2m}} \ .$$

Following the same steps as for  $E_1$ , we have that  $E_2$  holds with probability at least  $1 - \eta/2$ , as the fact that we are considering  $\hat{R}_m^1(-\mathcal{F}^{\odot}, \mathcal{S}, -\sigma)$  rather than  $\hat{R}_m^1(-\mathcal{F}^{\odot}, \mathcal{S}, \sigma)$  is not influential.

Leonardo Pellegrina, Cyrus Cousins, Fabio Vandin, and Matteo Riondato

It is easy to see that  $\hat{\mathsf{R}}_m^1(-\mathcal{F}^{\odot}, \mathcal{S}, -\sigma) = \hat{\mathsf{R}}_m^1(\mathcal{F}^{\odot}, \mathcal{S}, \sigma)$ , and that

$$\sup_{g \in -\mathcal{F}^{\odot}} \left( \hat{\mathbb{E}}[g] - \mathbb{E}[g] \right) = \sup_{g \in \mathcal{F}^{\odot}} \left( \mathbb{E}[g] - \hat{\mathbb{E}}[g] \right)$$

Thus we can rewrite  $E_2$  as

$$\mathsf{E}_{2} = \sup_{g \in \mathcal{F}^{\odot}} \left( \mathbb{E}_{\mu}[g] - \hat{\mathbb{E}}_{\mathcal{S}}[g] \right) \leq 2\hat{\mathsf{R}}_{m}^{1}(\mathcal{F}^{\odot}, \mathcal{S}, \sigma) + 3c\sqrt{\frac{\ln \frac{2}{\eta}}{2m}}$$

From the union bound, we have that  $E_1$  and  $E_2$  hold simultaneously with probability at least  $1 - \eta$ , i.e., the following event holds with probability at least  $1 - \eta$ 

$$\mathsf{D}(\mathcal{F}^{\odot}, \mathcal{S}, \mu) \leq 2\hat{\mathsf{R}}_{m}^{1}(\mathcal{F}^{\odot}, \mathcal{S}, \sigma) + 3c\sqrt{\frac{\ln\frac{2}{\eta}}{2m}}$$

The thesis then follows from the fact  $D(\mathcal{F}, \mathcal{S}, \mu) = D(\mathcal{F}^{\odot}, \mathcal{S}, \mu)$ .

The advantage of (18) over (6) (with n = 1) is in the smaller "tail bounds" terms that arise thanks to a single application of a probabilistic tail bound, rather than three such applications. To use this result in MCRAPPER, line 2 must be replaced with

$$\varepsilon \leftarrow \text{getNMCERA}(\mathcal{F}, \mathcal{S}, \sigma) + 3c \sqrt{\frac{\ln \frac{2}{\delta}}{2m}};$$

so the upper bound to the SD is computed according to (18). The same guarantees as in Thm. 4.2 hold for this modified algorithm.

#### **5** APPLICATIONS

To showcase MCRAPPER's practical strengths, we now discuss applications to various pattern mining tasks. The value  $\varepsilon$  computed by MCRAPPER can be used, for example, to obtain, from a small random sample S of a large dataset, a high-quality approximation of the collection of frequent itemsets in the dataset w.r.t. a frequency threshold  $\theta \in (0, 1)$ , by quickly mining the small sample at frequency  $\theta - \varepsilon/2$  [25]. Also, it can be used in the algorithm by Pellegrina et al. [23] to achieve statistical power in significant pattern mining, or in the progressive algorithm by Servan-Schreiber et al. [32] to enable even more accurate interactive data exploration. Essentially any of the tasks we mentioned in Sect. 1 and 2 would benefit from the improved bound to the SD computed by MCRAPPER. To support this claim, we discuss in depth one specific application.

Mining True Frequent Patterns. We now show how to use MCRAPPER together with sharp varianceaware bounds to the SD (Thm. 3.5) for the specific application of identifying the True Frequent Patterns (TFPs) [27]. The original work considered the problem only for itemsets, but we solve the problem for a generic poset family  $\mathcal{F}$  of functions with a relation  $\leq$  that, in addition to (2), also satisfies anti-monotonicity, i.e., we require that for any  $f, g \in \mathcal{F}$  such that  $f \leq g$ , it also holds  $f(x) \geq g(x)$  for any  $x \in \mathcal{X}$ . This condition is more restrictive than the one in (2), but it is satisfied by many pattern classes. For ease for presentation we assume, w.l.o.g., that the functions in  $\mathcal{F}$ map the domain  $\mathcal{X}$  to [0, 1]. We also assume that the projection of  $\mathcal{F}$  on the bag  $\mathcal{S}$  (i.e., on the dataset) is finite, that is, the set of  $|\mathcal{S}|$ -dimensional vectors  $\{\langle f(s_1), \ldots, f(s_{|\mathcal{S}|}) \rangle, f \in \mathcal{F}\}$  is finite. This condition is satisfied in most practical applications.

124:18

MCRapper: Monte-Carlo Rademacher Averages for Poset Families and Approximate Pattern Mining

The task of TFP mining is, given a pattern language  $\mathcal{L}$  (i.e., a function family with the properties discussed above) and a threshold  $\theta \in [0, 1]$ , to output the set

$$\mathsf{TFP}\left(\theta, \mathcal{L}\right) \doteq \left\{ f \in \mathcal{L} : \underset{\mu}{\mathbb{E}}[f] \ge \theta \right\} \quad .$$

$$(20)$$

Computing TFP  $(\theta, \mathcal{L})$  exactly requires to know  $\mathbb{E}_{\mu}[f]$  for every  $f \in \mathcal{L}$ ; since this assumption is unrealistic, it is only possible to compute an *approximation* of TFP  $(\theta, \mathcal{L})$  using information available from a random bag S of m i.i.d. samples from  $\mu$ . In this work, mimicking the guarantees given in significant pattern mining [14] and in multiple hypothesis testing settings, we are interested in approximations that are a *subset* of TFP $(\theta, \mathcal{L})$ , i.e., we do not want false *positives* in our approximation, but we accept false *negatives*. Due to the randomness in the generation of S, no algorithm can guarantee to compute a (non-trivial) subset of TFP $(\theta, \mathcal{L})$  from *every* possible S. Thus, one has to accept that there is a probability over the choice of S and other random choices made by the algorithm to obtain a set of patterns that is not a subset of TFP $(\theta, \mathcal{L})$ . We now present an algorithm TFP-R with the following guarantee (proof presented after the description of the algorithm).

THEOREM 5.1. Given  $\mathcal{L}, \mathcal{S}, \theta \in [0, 1], \delta^-, \delta^+ \in (0, 1)$ , and a number  $n \ge 1$  of Monte-Carlo trials, TFP-R returns a set  $\mathcal{T}$  such that

$$\Pr_{\mathcal{S},\sigma}(\mathcal{T} \subseteq \mathsf{TFP}(\theta, \mathcal{L})) \ge 1 - (\delta^- + \delta^+),$$

where the probability is over the choice of both S and the randomness in TFP-R, i.e., an  $n \times m$  matrix of i.i.d. Rademacher variables  $\sigma$ .

Here is the intuition for TFP-R. For any set  $A \subseteq \mathcal{L}$  such that, for any  $f \in A$ , *all* ancestors of f also belong to A, the *negative border*  $B^-(A)$  of A is the set containing every function  $f \in \mathcal{L} \setminus A$  such that every parent w.r.t.  $\leq$  of f belongs to A, and the *positive border*  $B^+(A)$  of A is the set containing every function  $f \in A$  such that no child of f belongs to A [18].

If we can compute  $\hat{\epsilon}_u, \hat{\epsilon}_\ell \in (0, 1)$  such that, for every  $f \in B^-(\mathsf{TFP}(\theta, \mathcal{L}))$ , it holds  $\theta - \hat{\epsilon}_\ell \leq \hat{\mathbb{E}}_S[f] \leq \theta + \hat{\epsilon}_u$ , then, by the anti-monotonicity property, we can be sure that any  $g \in \mathcal{L}$  such that  $\hat{\mathbb{E}}_S[g] \geq \theta + \hat{\epsilon}_u$  belongs to  $\mathsf{TFP}(\theta, \mathcal{L})$ .

This guarantee will naturally be probabilistic, for the reasons we already discussed. Since  $B^-(TFP(\theta, \mathcal{L}))$  is unknown, TFP-R approximates it by *progressively*, by refining a *superset*  $\hat{\mathcal{B}}^-$  of it, starting from  $\mathcal{L}$ . The cardinality of the superset  $\hat{\mathcal{B}}^-$  directly impacts the value  $\hat{\epsilon}_u$  defined above. In order to limit the cardinality of  $\hat{\mathcal{B}}^-$ , TFP-R maintains a superset  $\hat{\mathcal{B}}^+$  approximating  $B^+(TFP(\theta, \mathcal{L}))$ , refined progressively as well. The correctness of TFP-R is based on the fact that at every point in the execution, it holds  $B^-(TFP(\theta, \mathcal{L})) \subseteq \hat{\mathcal{B}}^-$ , as we show in the proof of Thm. 5.1.

The pseudocode of TFP-R is presented in Alg. 3. We assume to have a function getVarianceBound that, given two quantities  $\kappa$  and  $\lambda$ , with  $\kappa < \lambda$ , returns an upper bound to the variance of every function  $f \in \mathcal{L}$  with  $\kappa \leq \mathbb{E}_{\mu}[f] \leq \lambda$ . This assumption is reasonable: in the general case, Popoviciu's inequality tells us that any random variable taking values in [a, b] has variance at most  $(b - a)^2/4$ , while much better bounds can be obtained in specific cases, e.g., when the functions in  $\mathcal{F}$  only take value in  $\{0, 1\}$  (as is the case for itemsets and many other patterns), then a strict upper bound is

getVarianceBound(
$$\kappa, \lambda$$
)  $\doteq \begin{cases} \lambda(1-\lambda) & \text{if } \lambda \leq \frac{1}{2} \\ \kappa(1-\kappa) & \text{if } \kappa \geq \frac{1}{2} \\ \frac{1}{4} & \text{otherwise.} \end{cases}$ 

#### Algorithm 3: TFP-R

**Input:** Poset family  $\mathcal{L}$ , sample  $\mathcal{S}$  of size  $m, \theta \in [0, 1], \delta^-, \delta^+ \in (0, 1), n \ge 1$ . **Output:** A set  $\mathcal{T}$  of patterns with the properties described in Thm. 5.1. 1  $\sigma \leftarrow \operatorname{draw}(m, n)$  $_2 \ \mathcal{T} \leftarrow \emptyset$  $3 \hat{\mathcal{B}}^- \leftarrow \mathcal{L}$  $4 \ \hat{\mathcal{B}}^+ \leftarrow \mathcal{L}$ 5  $v^- \leftarrow \text{getVarianceBound}(0, \theta)$ o v<sup>+</sup> ← getVarianceBound(θ,1) 7 repeat  $\hat{\varepsilon}_{\mu} \leftarrow \text{getSupDevBoundVar}(\hat{\mathcal{B}}^{-}, \mathcal{S}, \delta^{-}, \sigma, v^{-})$ 8  $\hat{\varepsilon}_{\ell} \leftarrow \text{getSupDevBoundVar}(\hat{\mathcal{B}}^+, \mathcal{S}, \delta^+, \sigma, v^+)$ 9  $\mathcal{T} \leftarrow \mathcal{T} \cup \{ f \in \hat{\mathcal{B}}^+ : \hat{\mathbb{E}}_{\mathcal{S}}[f] > \theta + \hat{\varepsilon}_n \}$ 10  $\mathcal{H} \leftarrow \{ f \in \mathcal{H} : \hat{\mathbb{E}}_{\mathcal{S}}[f] \in [\theta - \hat{\varepsilon}_{\ell}, \theta + \hat{\varepsilon}_{u}) \}$ 11  $\hat{\mathcal{B}}_{\text{prev}}^{-} \leftarrow \hat{\mathcal{B}}^{-}$ 12  $\hat{\mathcal{B}}^{-} \leftarrow \mathcal{H} \cup \mathsf{B}^{-}(\mathcal{T} \cup \mathcal{H})$ 13  $\hat{\mathcal{B}}_{\text{prev}}^{+} \leftarrow \hat{\mathcal{B}}^{+}$ 14  $\hat{\mathcal{B}^+} \leftarrow \mathcal{H} \cup \mathsf{B}^+(\mathcal{T})$ 15  $\check{z} \leftarrow \min\{\hat{\mathbb{E}}_{\mathcal{S}}[f] : f \in \hat{\mathcal{B}}^{-}\}$ 16  $\hat{z} \leftarrow \max\{\hat{\mathbb{E}}_{\mathcal{S}}[f] : f \in \hat{\mathcal{B}}^+\}$ 17  $v^- \leftarrow \text{getVarianceBound}(\check{z} - \hat{\varepsilon}_u, \theta)$ 18  $v^+ \leftarrow \text{getVarianceBound}(\theta, \hat{z} + \hat{\varepsilon}_{\ell})$ 19 until  $\hat{\mathcal{B}}^+ = \hat{\mathcal{B}}_{\text{prev}}^+$  and  $\hat{\mathcal{B}}^- = \hat{\mathcal{B}}_{\text{prev}}^-$ 20 return  $\mathcal{T}$ 21

The algorithm first draws the matrix  $\sigma$  (line 1) and initializes T to the empty set (line 2). Patterns are added to  $\mathcal{T}$  throughout the execution of the algorithm, and  $\mathcal{T}$  is returned in output at the end. The algorithm then initializes the sets  $\hat{\mathcal{B}}^-$  and  $\hat{\mathcal{B}}^+$  to  $\mathcal{L}$  (lines 3-4). It also initializes the scalar  $v^-$  and  $v^+$  to be, respectively an upper bound to the variances of all functions  $f \in \mathcal{L}$  with expectation  $\mathbb{E}_{\mu}[f]$  lower than  $\theta$ , and an upper bound to the variances of all functions  $f \in \mathcal{L}$  with expectation  $\mathbb{E}_u[f]$  higher than  $\theta$  (recall that we are assuming, w.l.o.g., that the functions in  $\mathcal{L}$  go from  $\mathcal{X}$  to [0, 1]). TFP-R then enters a loop (line 7). At each iteration of the loop, TFP-R calls the function getSupDevBoundVar which returns a value  $\hat{\epsilon}_u$  computed as in (10) using  $\mathcal{F} = \hat{\mathcal{B}}^-$ , and  $\eta = \delta^-$  (line 8). It then calls the function getSupDevBoundVar to compute a value  $\hat{\varepsilon}_{\ell}$  computed as in (10) using  $\mathcal{F} = \hat{\mathcal{B}}^+$ , and  $\eta = \delta^+$  (line 9) The function getNMCERA from Alg. 1 is used inside of getSupDevBoundVar (with the specified parameters) to compute the *n*-MCERA in the value  $\rho$  from (9). The properties of  $\hat{\epsilon}_u$ and  $\hat{\varepsilon}_{\ell}$  are discussed in the proof for Thm. 5.1. TFP-R uses  $\hat{\varepsilon}_{u}$  for two purposes: (1) to add to the set  $\mathcal{T}$  every function  $f \in \hat{\mathcal{B}}^+$  with  $\hat{\mathbb{E}}_{\mathcal{S}}[f] \ge \theta + \hat{\varepsilon}_u$  (line 10); and (2) to refine the sets  $\hat{\mathcal{B}}^-$  and  $\hat{\mathcal{B}}^+$  with the goal of obtaining smaller supersets of  $B^{-}(TFP(\theta, \mathcal{L}))$  and of  $B^{+}(TFP(\theta, \mathcal{L}))$ , respectively. The quantity  $\hat{\varepsilon}_{\ell}$  is instead used only for this second goal, which is achieved by computing the set  $\mathcal{H}$  of all functions with sample mean in  $[\theta - \hat{\varepsilon}_{\ell}, \theta + \hat{\varepsilon}_{u}]$ , and then updating  $\hat{\mathcal{B}}^{-}$  (line 13) to be the union between  $\mathcal{H}$  and the negative border of  $\mathcal{T} \cup \mathcal{H}$ , and  $\hat{\mathcal{B}}^+$  (line 15) to be the union between  $\mathcal{H}$  and the positive border of  $\mathcal{T}$ . The last steps inside the loop update the variables  $v^-$  and  $v^+$ , so that  $v^-$  is an upper bound to the variance of every function  $f \in B^-(\mathsf{TFP}(\theta, \mathcal{L}))$  with  $\mathbb{E}_{\mu}[f] \geq \check{z} - \hat{\varepsilon}_{\ell}$  (line 18), where  $\check{z}$  is the minimum sample mean among the functions in  $\hat{\mathcal{B}}^-$ , and  $v^+$  is instead an upper bound to the variance of every function  $f \in B^+(\mathsf{TFP}(\theta, \mathcal{L}))$  with  $\mathbb{E}_{\mu}[f] \leq \hat{z} + \hat{\varepsilon}_u$  (line 19), where  $\hat{z}$  is the maximum sample mean among the functions in  $\hat{\mathcal{B}}^+$ . The loop keeps iterating until  $\hat{\mathcal{B}}^-$  and  $\hat{\mathcal{B}}^+$  do not change (condition on line 20), as assessed by comparing their new values with their previous values, saved in the variables  $\hat{\mathcal{B}}^-_{\text{prev}}$  and  $\hat{\mathcal{B}}^+_{\text{prev}}$ , respectively. Finally the set  $\mathcal{T}$  is returned in output.

In the interest of clarity, we gave a conceptually high-level description of TFP-R, but an efficient implementation only requires *one* exploration of  $\mathcal{L}$ , i.e., some state can be kept between the different calls to getSupDevBoundVar, saving significant time.

PROOF OF THM. 5.1. For ease of notation, let  $B^+ = B^+(\text{TFP}(\theta, \mathcal{L}))$  and  $B^- = B^-(\text{TFP}(\theta, \mathcal{L}))$ . Let  $\varepsilon_u$  be as in Thm. 3.5 for  $\eta = \delta^-$ ,  $\mathcal{F} = B^-$ , the matrix  $\sigma$  chosen as on line 1 of Alg. 3, the parameters n and m as passed in input to Alg. 3, and  $v^-$  being the maximum variance of any function in the interval  $[\check{z} - \varepsilon_u, \theta]$ . Analogously, let  $\varepsilon_\ell$  be as in Thm. 3.5 for  $\eta = \delta^+$ ,  $\mathcal{F} = B^+$ , the matrix  $\sigma$  chosen as on line 1 of Alg. 3, the parameters n and m as passed in input to Alg. 3, and  $v^-$  being the maximum variance of any function in the interval  $[\theta, \hat{z} + \varepsilon_\ell]$ . We remind that for ease of presentation we are assuming that the functions in  $\mathcal{F}$  have value in [0, 1]. Theorem 3.5 and a simple union bound tell us that, with probability at least  $1 - \delta$ , it holds  $D(B^-, S) \leq \varepsilon_u$  and  $D(B^+, S) \leq \varepsilon_\ell$ . Assume for the rest of the proof that that is the case.

We show inductively that, at the end of every iteration of the loop of TFP-R (lines 7–20 of Alg. 3), it holds that:  $\mathcal{T} \subseteq \text{TFP}(\theta, \mathcal{L})$ ;  $B^- \subseteq \hat{\mathcal{B}}^-$ ;  $B^+ \subseteq \hat{\mathcal{B}}^+$ ;  $v^-$  is an upper bound to the variance of any function in  $B^-$ ; and  $v^+$  is an upper bound to the variance of any function in  $B^+$ , therefore the thesis will hold. Note that, since the projection of  $\mathcal{L}$  on the bag  $\mathcal{S}$  (i.e., the dataset) is finite, the loop on lines 7–20 of Alg. 3 performs a finite number of iterations, therefore Alg. 3 always terminates.

Consider the first iteration of the loop. At the beginning of the iteration,  $\mathcal{T} = \emptyset \subseteq \text{TFP}(\theta, \mathcal{L})$  is trivially true, and naturally  $v^-$  and  $v^+$  as computed in lines 5 and 6 are an upper bound to the variance of any function in  $\mathbb{B}^-$  and of any function in  $\mathbb{B}^+$ , respectively. Consider the value  $\hat{\varepsilon}_u$  returned by the call to the function getSupDevBound on line 8 with the parameters shown in the algorithm. As we discussed when we presented MCRAPPER, the function call computes the *n*-MCERA of  $\hat{\mathcal{B}}^-$  to then compute  $\hat{\varepsilon}_u$  using (6). It holds  $\hat{\mathsf{R}}_m^n(\hat{\mathcal{B}}^-, \mathcal{S}, \sigma) \geq \hat{\mathsf{R}}_m^n(\mathbb{B}^-, \mathcal{S}, \sigma)$ , because the *n*-MCERA of a superset of a family is not smaller than the *n*-MCERA of the family. Since the value on the r.h.s. of (6) is monotonically increasing with the *n*-MCERA and with the upper bound to the variance, then it holds that  $\hat{\varepsilon}_u \geq \varepsilon$ . Since we assumed that  $D(\mathbb{B}^-, \mathcal{S}) \leq \varepsilon_u$ , it holds  $\hat{\varepsilon}_u \geq \varepsilon_u \geq D(\mathbb{B}^-, \mathcal{S})$ .

We now prove that that the properties defined above hold at the end of the first iteration. Since  $\hat{\varepsilon}_u D(B^-, S)$ , as discussed in the description of the algorithm all  $f \in \mathcal{L}$  with  $\hat{\mathbb{E}}_S[f] \ge \theta + \hat{\varepsilon}_u$  belong to  $\mathsf{TFP}(\theta, \mathcal{L})$ . We just showed that  $\mathcal{T} \subseteq \mathsf{TFP}(\theta, \mathcal{L})$ .

Consider now a function  $f \in B^-(\mathsf{TFP}(\theta, \mathcal{L}))$ . Since  $\mathcal{T} \subseteq \mathsf{TFP}(\theta, \mathcal{L})$ , f cannot be in  $\mathcal{T}$ , therefore  $\hat{\mathbb{E}}_{\mathcal{S}}[f] < \theta + \hat{\varepsilon}_u$ . Moreover, either  $\hat{\mathbb{E}}_{\mathcal{S}}[f] \ge \theta - \hat{\varepsilon}_\ell$ , therefore  $f \in \mathcal{H}$ , or  $\hat{\mathbb{E}}_{\mathcal{S}}[f] < \theta - \hat{\varepsilon}_\ell$ . If the latter holds, consider any parent f' of f in the poset. By definition  $f' \in B^+(\mathsf{TFP}(\theta, \mathcal{L}))$ , therefore either  $\hat{\mathbb{E}}_{\mathcal{S}}[f'] \ge \theta + \hat{\varepsilon}_u$ , that is  $f' \in \mathcal{T}$ , or  $\hat{\mathbb{E}}_{\mathcal{S}}[f'] < \theta + \hat{\varepsilon}_u$  and  $\hat{\mathbb{E}}_{\mathcal{S}}[f'] \ge \theta - \hat{\varepsilon}_\ell$ , since  $\hat{\varepsilon}_\ell \ge \mathsf{D}(\mathsf{B}^+, \mathcal{S})$ , therefore  $f' \in \mathcal{H}$ . Combining the two cases,  $f' \in \mathcal{T} \cup \mathcal{H}$ , therefore  $f \in B^-(\mathcal{T} \cup \mathcal{H})$ . We just showed that  $\mathsf{B}^- \subseteq \hat{\mathcal{B}}^-$ .

Consider now a function  $f \in B^+(TFP(\theta, \mathcal{L}))$ . Since  $\hat{\epsilon}_{\ell} \ge D(B^+, S)$  and  $f \in TFP(\theta, \mathcal{L})$ , it holds  $\hat{\mathbb{E}}_{S}[f] \ge \theta - \hat{\epsilon}_{\ell}$ . Moreover, either  $\hat{\mathbb{E}}_{S}[f] \le \theta + \hat{\epsilon}_{u}$ , that is  $f \in \mathcal{H}$ , or  $\hat{\mathbb{E}}_{S}[f] > \theta + \hat{\epsilon}_{u}$ . If the latter holds, then  $f \in \mathcal{T}$ , and since  $\mathcal{T} \subseteq TFP(\theta, \mathcal{L})$ , it holds  $f \in B^+(\mathcal{T})$ . We just showed that  $B^+ \subseteq \hat{\mathcal{B}}^+$ .

We now show that  $v^-$  as computed on line 18 is not smaller than  $\max_{f \in B^-(\mathsf{TFP}(\theta, \mathcal{L}))} \operatorname{Var}_{\mu}[f]$ . Since  $B^- \subseteq \hat{\mathcal{B}}^-$ , and no  $f \in B^-$  can have  $\mathbb{E}_{\mu}[f] < \hat{\mathbb{E}}_{\mathcal{S}}[f] - \hat{\varepsilon}_u$ , then it follows that  $\check{z} - \hat{\varepsilon}_u$ , where  $\check{z}$  is computed as in line 16, is not larger than  $\mathbb{E}_{\mu}[f]$  for any  $f \in B^-$ . The new value for  $v^-$  is therefore an upper bound to  $\operatorname{Var}_{\mu}[f]$  for any  $f \in B^-$ . Analogously, the new value for  $v^+$  computed on line 19 is an upper bound to  $\operatorname{Var}_{\mu}[f]$  for any  $f \in B^+$ .

So we are done with the proof of the base case: at the end of the first iteration of the loop, it holds that:  $\mathcal{T} \subseteq \mathsf{TFP}(\theta, \mathcal{L})$ ;  $\mathsf{B}^- \subseteq \hat{\mathcal{B}}^-$ ;  $\mathsf{B}^+ \subseteq \hat{\mathcal{B}}^+$ ;  $v^-$  is an upper bound to the variance of any function in  $\mathsf{B}^-$ ; and  $v^+$  is an upper bound to the variance of any function in  $\mathsf{B}^+$ .

Assume now that that:  $\mathcal{T} \subseteq \mathsf{TFP}(\theta, \mathcal{L}), \mathsf{B}^- \subseteq \hat{\mathcal{B}}^-, \mathsf{B}^+ \subseteq \hat{\mathcal{B}}^+, v^-$  is an upper bound to the variance of any function in  $\mathsf{B}^-$ , and  $v^+$  is an upper bound to the variance of any function in  $\mathsf{B}^+$  at the end of all iterations from 1 to *i*. Following the same reasoning as for the base case, it holds that these facts are true also at the end of iteration i + 1 and our proof is complete.  $\Box$ 

Precision and recall: getting the best of both worlds. As presented in the previous section, the output of TFP-R has (probabilistically) no false positives, i.e., it will not include patterns that are not TFPs, but it may have false negatives, i.e., it may not return all TFPs. In other words, it has perfect precision, but imperfect recall. It is possible to modify TFP-R to also return, in addition to  $\mathcal{T}$ , a collection  $\mathcal{T}'$  of patterns that is (probabilistically) a superset of TFP ( $\theta$ ,  $\mathcal{L}$ ), thus may also contain some false positives. The set  $\mathcal{T}'$  offers perfect recall but imperfect precision. The only change necessary w.r.t. TFP-R is to return, in addition to  $\mathcal{T}$ , the set  $\mathcal{T}' \doteq \{f \in \mathcal{L} : \hat{\mathbb{E}}_{\mathcal{S}}[f] \ge \theta - \hat{\varepsilon}_{\ell}\}$ . The guarantees on  $\mathcal{T}$  from Thm. 5.1 still hold, so we obtain the following result.

THEOREM 5.2. Given  $\mathcal{L}, \mathcal{S}, \theta \in [0, 1], \delta^-, \delta^+ \in (0, 1)$ , and a number  $n \ge 1$  of Monte-Carlo trials, TFP-R with the above modification returns two sets  $\mathcal{T}'$  and  $\mathcal{T}$  such that

$$\Pr_{\mathcal{S},\sigma} \left( \mathcal{T} \subseteq \mathsf{TFP}(\theta, \mathcal{L}) \subseteq \mathcal{T}' \right) \ge 1 - (\delta^- + \delta^+) \ .$$

The proof follows from the properties of  $\hat{\varepsilon}_{\ell}$  that we discussed in the proof of Thm. 5.1.

This variant of TFP-R offers the best of both worlds in terms of precision and recall:  $\mathcal{T}'$  has perfect recall, while  $\mathcal{T}$  has perfect precision. The set  $\mathcal{T}' \setminus \mathcal{T}$  is the collection of patterns for which we cannot reliably state whether they belong or not to TFP ( $\theta, \mathcal{L}$ ).

This result is made possible by the "decomposition" of the task of finding the TFPs into the two tasks of identifying the positive and negative border, i.e., on appropriately choosing the families of functions to consider when using the *n*-MCERA, which as we mentioned in Sect. 1, is one of the challenges in applying this highly-theoretical concepts to practical algorithms. In this case, other choices were possible, but submoptimal (see, for example, the version of the algorithm that appeared in the conference version of this work [22]). The uniform convergence results involving the *n*-MCERA then allow us to obtain the two distinct upper bound bounds  $\hat{\epsilon}_{\ell}$  and  $\hat{\epsilon}_{u}$  to the SDs of each border, and use these quantities to compute collections of patterns with the desired guarantees in terms of precision and recall.

#### **6 EXPERIMENTS**

In this section we present the results of our experimental evaluation for MCRAPPER. We compare MCRAPPER to AMIRA [26], an algorithm that bounds the Supremum Deviation by computing a deterministic upper bound to the ERA with one pass on the random sample. The goal of our experimental evaluation is to compare MCRAPPER to AMIRA in terms of the upper bound to the SD they compute. We also assess the impact of the difference in the SD bound provided by MCRAPPER and AMIRA for the application of mining true frequent patterns the set  $\mathcal{G}(\theta + \varepsilon, S)$ . It is easy to

124:22

prove that the output of TFP-A is a subset of true frequent patterns with probability  $\geq 1 - \delta$ . We also evaluate the running time of MCRAPPER and of its variant MCRAPPER-H.

Datasets and implementation. We implemented MCRAPPER and MCRAPPER-H in C, by modifying TOPKWY [24]. Our implementations are available at https://github.com/VandinLab/MCRapper. The implementation of AMIRA [26] has been provided by the authors. We test both methods on 18 datasets (see Table 2 for their statistics), widely used for the benchmark of itemset mining algorithms. To compare MCRAPPER to AMIRA in terms of the upper bound to the SD, we draw, from every dataset, random samples of increasing size m; we considered 6 values equally spaced in the logarithmic space in the interval  $[10^3, 10^6]$ . We only consider values of m smaller than the dataset size  $|\mathcal{D}|$ . For both algorithms we fix  $\delta = 0.1$ . For MCRAPPER we use  $n \in \{1, 10, 100\}$ . Additional details on reproducing our experiments are available in App. A.

Table 2. Datasets statistics. For each dataset, we report the number |D| of transactions; the number |I| of items; the average transaction length.

dataset	$ \mathcal{D} $	I	avg. trans. len.
svmguide3	1,243	44	21.9
chess	3,196	75	37
breast cancer	7,325	396	11.7
mushroom	8,124	117	22
phishing	11,055	137	30
a9a	32,561	245	13.9
pumsb-star	49,046	7,117	50.9
bms-web1	58,136	60,878	3.51
connect	67,557	129	43.5
bms-web2	77,158	330,285	5.6
retail	87,979	16,470	10.8
ijcnn1	91,701	43	13
T10I4D100K	100,000	1,000	10
T40I10D100K	100,000	1,000	40
accidents	340,183	468	34.9
bms-pos	515,420	1,657	6.9
covtype	581,012	108	12.9
susy	5,000,000	190	19

To compare TFP-R to TFP-A, we analyze synthetic datasets of size  $m = 10^4$  obtained by randomly sampling transactions from each dataset. We use n = 10 for TFP-R, and  $\delta = 0.1$ . We report the results for  $\theta = 0.1$ ; other values of  $\theta$  (we considered  $\theta \in \{0.05, 0.1, 0.25, 0.5\}$ ) produced similar results, as we show in Appendix B.

For all experiments and parameters combinations we perform 10 runs of TFP-R over the same random sample. For both algorithms, when the number of results exceeds  $10^8$  patterns, we report at most  $10^8$  *closed* patterns, a lossless representation of the full set. In all the figures we report the averages and average  $\pm$  standard deviations of these runs.

All the code was compiled with GCC 8 and run on a machine with a 2.30 GHz Intel Xeon CPU, 512 GB of RAM, on Ubuntu 20.04.

# 6.1 Bounds on the SD

Figure 2(a)–(c) show the ratio between the upper bound on the SD obtained by MCRAPPER and the one obtained by AMIRA for different values of n. The bound provided by MCRAPPER is always better (i.e., lower) than the bound provided by AMIRA (e.g., for n = 100 the bound from MCRAPPER is always at least 34% smaller than the bound from AMIRA). For n = 1 one can see that the *novel* improved bound from Thm. 4.7 should really be preferred over the "standard" one from Thm. 3.1 (shown with dashed lines). Similar results hold for all other datasets. These results highlight the effectiveness of MCRAPPER in providing a much tighter bound to the SD than currently available approaches. In Fig. 2d, we show the composition of the SD bound into its components: the bottom (red) part is twice the *n*-MCERA, then comes (in green, second from the bottom) the contribution of the tail bound from the previous quantity to twice the ERA, then, in orange and third from the bottom, is the part that can be attributed to the tail bound to twice the Rademacher average, and finally the tail bound from this quantity to the upper bound to the SD. It is evident from this figure that the second component ( $2 \cdot n$ -MCERA to  $2 \cdot ERA$ ) is the only one which depends on the number *n* of MC-trials, and as its contribution decreases root-hyperbolically with increasing *n*, it quickly becomes essentially insignificant.

# 6.2 Mining True Frequent Patterns

We compare the SD bound computed by MCRAPPER with the one computed by TFP-A. The results are shown in Fig. 3a. Similarly to what we observed in Sect. 6.1, MCRAPPER provides much tighter bounds being, in most cases, less than 50% of the bound reported by AMIRA. We then assessed the impact of such difference in the mining of TFPs, by comparing the number of patterns reported by TFP-R and by TFP-A. Since for both algorithms the output is a subset of the true frequent patterns with probability  $\geq 1 - \delta$ , reporting a higher number of patterns corresponds to identifying more true frequent patterns, i.e., to higher power. Figure 3b shows the number of patterns reported by TFP-R and by TFP-A (left y-axis) and the ratio between such quantities (right y-axis). The SD bound from MCRAPPER is always lower than the SD bound from AMIRA, so TFP-R always reports at least as many patterns as TFP-A, and it reports at least twice as many patterns as TFP-A for 10 out of 18 datasets. These results show that the SD bound computed by TFP-R provides a great improvement in terms of power for mining TFPs w.r.t. current state-of-the-art methods for SD bound computation. Comparing TFP-R with its conference version [22] (that we denote with TFP-R-C), we observed TFP-R to always compute a comparable or smaller bound on the Supremum Deviation, thus reporting a comparable or larger set of results. We compared both algorithms on a9a, mushroom, and svmguide3 datasets (which are representatives of other instances); over all runs and for the same values of  $\theta$  previously considered, TFP-R always report at least 95% of the patterns reported by TFP-R-C, and in some cases > 15% more patterns (e.g., for the dataset mushroom and  $\theta = 0.5$ ). It is not surprising that, in some cases, the number of results reported by TFP-R is slightly smaller than TFP-R-C; rather, it is a consequence of the fact that TFP-R balances rigorous guarantees on the precision (i.e., maintaining a subset of the TFPs) and on the recall (i.e., maintaining a superset of the TFPs), in strong contrast with TFP-R-C, which only achieves the former. Overall, TFP-R allows to discover more TFPs while providing stronger probabilistic guarantees, leveraging the decomposition of the problem into bounds on the positive and negative borders.

# 6.3 Running time

For these experiments we take a random sample of size  $10^4$  of the 6 most demanding datasets (accidents, chess, connect, phishing, pumsb-star, susy; for the other datasets MCRAPPER takes

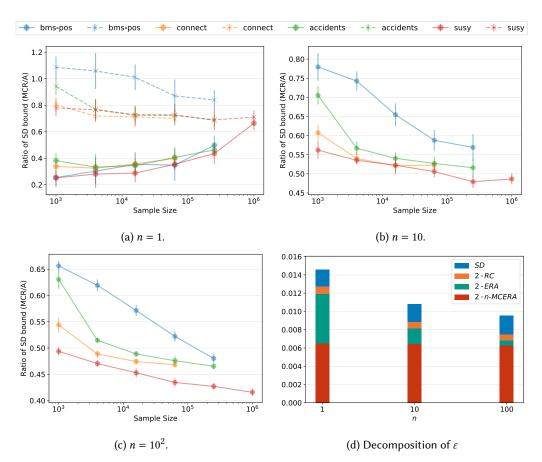


Fig. 2. (a)–(c): Ratios of the SD bounds obtained by MCRAPPER ( $n \in \{1, 10, 10^2\}$ ) to AMIRA SD bounds, for the entire  $\mathcal{F}$ , on four of the datasets we analyzed. For n = 1, dashed lines use the tail bound from Thm. 3.1 instead of the one from Thm. 4.7. (d): Values of  $2 \cdot n$ -MCERA, and upper bounds to  $2 \cdot \text{ERA}$ ,  $2 \cdot \text{RC}$ , and SD, for a random sample of the dataset accidents of size  $m = 2.56 \cdot 10^5$ , as functions of n.

much less time than the ones shown) and use the hybrid approach MCRAPPER-H (Sect. 4.2.1) with different values of  $\beta$  (and n = 1, which gives a good trade-off between the bounds and the running time,  $\gamma = 0.01$ ,  $\delta = 0.1$ ). We naïvely upper bound  $|\mathcal{K}(\mathcal{S},\beta)|$  with  $\sum_{s_{i\in\mathcal{S}}} 2^{|s_i|}$ , where  $|s_i|$  is the length of the transaction  $s_i$ , a very loose bound that could be improved using more information from  $\mathcal{S}$ . Figures 4a and 4b show the running time of MCRAPPER and AMIRA vs. the obtained upper bound on the SD (different colors correspond to different values of  $\beta$ ). With AMIRA one can quickly obtain a fairly loose bound on the SD, by using MCRAPPER and MCRAPPER-H one can trade-off the running time for smaller bounds on the SD.

## 7 CONCLUSION

We present MCRAPPER, an algorithm for computing a bound to the supremum deviation of the sample means from their expectations for families of functions with poset structure, such as those that arise in pattern mining tasks. At the core of MCRAPPER there is a novel efficient approach to compute the *n*-sample Monte-Carlo Empirical Rademacher Average based on fast search space

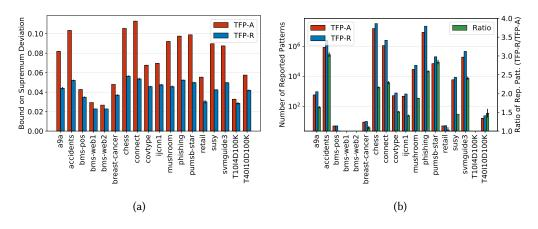


Fig. 3. (a) Bounds on the Supremum Deviation obtained by TFP-R and TFP-A for  $\theta = 0.1$ . (b) Number of reported patterns (left *y*-axis) and ratios (right *y*-axis) by TFP-R and TFP-A (for some datasets, there were no patterns due to the choice of minimum true frequency threshold).

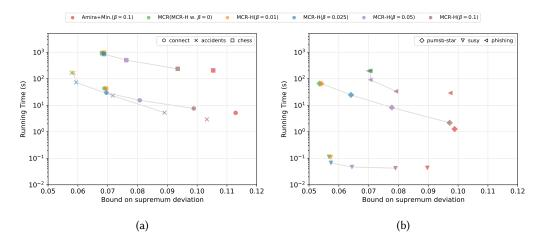


Fig. 4. Running times of MCRAPPER, MCRAPPER-H and AMIRA versus corresponding upper bounds to the SD over the entire family  $\mathcal{F}$ . For MCRAPPER-H, we use several values of  $\beta$ , demarcated by color. Each marker shape corresponds to one of the datasets we considered. For AMIRA we also show the time for mining the TFPs (AMIRA+Min.), with freq.  $\geq \beta = 0.1$ , as needed after processing the sample.

exploration and pruning techniques. Thus, we are using pattern mining techniques to solve a problem (the computation of the *n*-MCERA) that is not a pattern mining problem, but the solution to this problem allows us to solve pattern mining problems (e.g., the True-Frequent-Patterns problem). MCRAPPER returns a much better (i.e., smaller) bound to the supremum deviation than existing techniques. We use MCRAPPER to extract true frequent patterns and show that it finds many more patterns than the state of the art.

ACM Trans. Knowl. Discov. Data., Vol. 16, No. 6, Article 124. Publication date: May 2022.

#### ACKNOWLEDGMENTS

Part of this work was conducted while L.P. was visiting the Department of Computer Science of Brown University, supported by a "Fondazione Ing. Aldo Gini" fellowship. Part of this work is supported by the National Science Foundation awards RI-1813444 (https://www.nsf.gov/awardsearch/showAward?AWD\_ID=1813444) and IIS-2006765 (https://www.nsf.gov/awardsearch/showAward? AWD\_ID=2006765), by the DARPA/ARFL grant FA8750, by the Italian Ministry of Education, University and Research (MIUR) under PRIN Project no. 20174LF3T8 AHeAD (Efficient Algorithms for HArnessing Networked Data), and by the University of Padova project SID 2020: RATED-X and project STARS 2018.

#### REFERENCES

- Rakesh Agrawal, Tomasz Imieliński, and Arun Swami. 1993. Mining association rules between sets of items in large databases. SIGMOD Rec. 22 (June 1993), 207–216. Issue 2. https://doi.org/10.1145/170036.170072
- [2] Rakesh Agrawal and Ramakrishnan Srikant. 1995. Mining sequential patterns. In Proceedings of the Eleventh International Conference on Data Engineering, (ICDE'95). IEEE, 3–14.
- [3] N. K. Ahmed, J. Neville, R. A. Rossi, and Duffield N. 2015. Efficient Graphlet Counting for Large Networks. In 2015 IEEE International Conference on Data Mining. 1–10. https://doi.org/10.1109/ICDM.2015.141
- [4] Peter L. Bartlett and Shahar Mendelson. 2002. Rademacher and Gaussian complexities: Risk bounds and structural results. *Journal of Machine Learning Research* 3, Nov (2002), 463–482.
- [5] Stephen D. Bay and Michael J. Pazzani. 2001. Detecting group differences: Mining contrast sets. Data Mining and Knowledge Discovery 5, 3 (2001), 213–246.
- [6] Mario Boley, Claudio Lucchese, Daniel Paurat, and Thomas G\u00e4rtner. 2011. Direct local pattern sampling by efficient two-step random procedures. Proceedings of the 17th ACM SIGKDD international conference on Knowledge discovery and data mining - KDD '11 (2011). https://doi.org/10.1145/2020408.2020500
- [7] Olivier Bousquet. 2002. A Bennett concentration inequality and its application to suprema of empirical processes. *Comptes Rendus Mathematique* 334, 6 (2002), 495–500.
- [8] Venkatesan T. Chakaravarthy, Vinayaka Pandit, and Yogish Sabharwal. 2009. Analysis of sampling techniques for association rule mining. In Proc. 12th Int. Conf. Database Theory (St. Petersburg, Russia) (ICDT '09). ACM, New York, NY, USA, 276–283. https://doi.org/10.1145/1514894.1514927
- [9] Cyrus Cousins and Matteo Riondato. 2020. Sharp uniform convergence bounds through empirical centralization. In Advances in Neural Information Processing Systems, H. Larochelle, M. Ranzato, R. Hadsell, M. F. Balcan, and H. Lin (Eds.), Vol. 33. Curran Associates, Inc., 15123–15132. https://proceedings.neurips.cc/paper/2020/file/ ac457ba972fb63b7994befc83f774746-Paper.pdf
- [10] Cyrus Cousins, Chloe Wohlgemuth, and Matteo Riondato. 2021. Bavarian: Betweenness Centrality Approximation with Variance-aware Rademacher Averages. In Proceedings of the 27th ACM SIGKDD International Conference on Knowledge Discovery and Data Mining (KDD '21). ACM.
- [11] L. De Stefani and E. Upfal. 2019. A Rademacher Complexity Based Method for Controlling Power and Confidence Level in Adaptive Statistical Analysis. In 2019 IEEE International Conference on Data Science and Advanced Analytics (DSAA). 71–80. https://doi.org/10.1109/DSAA.2019.00021
- [12] Vladimir Dzyuba, Matthijs van Leeuwen, and Luc De Raedt. 2017. Flexible constrained sampling with guarantees for pattern mining. *Data Mining and Knowledge Discovery* 31, 5 (Mar 2017), 1266–1293. https://doi.org/10.1007/s10618-017-0501-6
- [13] Philippe Fournier-Viger, Jerry Chun-Wei Lin, Tin Truong-Chi, and Roger Nkambou. 2019. A Survey of High Utility Itemset Mining. In *High-Utility Pattern Mining*. Springer International Publishing.
- [14] Wilhelmiina Hämäläinen and Geoffrey I. Webb. 2018. A Tutorial on Statistically Sound Pattern Discovery. Data Mining and Knowledge Discovery (Dec 2018). https://doi.org/10.1007/s10618-018-0590-x
- [15] Adam Kirsch, Michael Mitzenmacher, Andrea Pietracaprina, Geppino Pucci, Eli Upfal, and Fabio Vandin. 2012. An efficient rigorous approach for identifying statistically significant frequent itemsets. *Journal of the ACM (JACM)* 59, 3 (2012), 1–22.
- [16] Willi Klösgen. 1992. Problems for knowledge discovery in databases and their treatment in the Statistics Interpreter Explora. International Journal of Intelligent Systems 7 (1992), 649–673.
- [17] Vladimir Koltchinskii and Dmitriy Panchenko. 2000. Rademacher processes and bounding the risk of function learning. In *High dimensional probability II*. Springer, 443–457.
- [18] Heikki Mannila and Hannu Toivonen. 1996. On an algorithm for finding all interesting sentences. In 13th European Meeting on Cybernetics and Systems Research, Vol. II. Citeseer.

- [19] Colin McDiarmid. 1989. On the method of bounded differences. Surveys in combinatorics 141, 1 (1989), 148-188.
- [20] Luca Oneto, Alessandro Ghio, Davide Anguita, and Sandro Ridella. 2013. An improved analysis of the Rademacher data-dependent bound using its self bounding property. *Neural Networks* 44 (2013), 107–111.
- [21] Leonardo Pellegrina. 2021. Rigorous and Efficient Algorithms for Significant and Approximate Pattern Mining. Ph.D. Thesis. http://www.dei.unipd.it/~pellegri/thesis/leonardo\_pellegrina\_tesi.pdf.
- [22] Leonardo Pellegrina, Cyrus Cousins, Fabio Vandin, and Matteo Riondato. 2020. MCRapper: Monte-Carlo Rademacher Averages for Poset Families and Approximate Pattern Mining. In Proceedings of the 26th ACM SIGKDD International Conference on Knowledge Discovery and Data Mining (KDD '20). ACM.
- [23] Leonardo Pellegrina, Matteo Riondato, and Fabio Vandin. 2019. SPuManTE: Significant Pattern Mining with Unconditional Testing. In Proceedings of the 25th ACM SIGKDD International Conference on Knowledge Discovery & Data Mining (Anchorage, AK, USA) (KDD '19). ACM, New York, NY, USA, 1528–1538. https://doi.org/10.1145/3292500.3330978
- [24] Leonardo Pellegrina and Fabio Vandin. 2020. Efficient mining of the most significant patterns with permutation testing. Data Mining and Knowledge Discovery (2020).
- [25] Matteo Riondato and Eli Upfal. 2014. Efficient Discovery of Association Rules and Frequent Itemsets through Sampling with Tight Performance Guarantees. ACM Trans. Knowl. Disc. from Data 8, 4 (2014), 20. https://doi.org/10.1145/2629586
- [26] Matteo Riondato and Eli Upfal. 2015. Mining Frequent Itemsets through Progressive Sampling with Rademacher Averages. In Proceedings of the 21st ACM SIGKDD International Conference on Knowledge Discovery and Data Mining (KDD '15). ACM, 1005–1014.
- [27] Matteo Riondato and Fabio Vandin. 2014. Finding the true frequent itemsets. In Proceedings of the 2014 SIAM international conference on data mining. SIAM, 497–505.
- [28] Matteo Riondato and Fabio Vandin. 2018. MiSoSouP: Mining Interesting Subgroups with Sampling and Pseudodimension. In Proc. 24th ACM SIGKDD Int. Conf. Knowl. Disc. and Data Mining (KDD '18). ACM, 2130–2139.
- [29] Matteo Riondato and Fabio Vandin. 2020. MiSoSouP: Mining Interesting Subgroups with Sampling and Pseudodimension. ACM Trans. Knowl. Discov. Data 14, 5, Article 56 (June 2020), 31 pages. https://doi.org/10.1145/3385653
- [30] Diego Santoro, Andrea Tonon, and Fabio Vandin. 2020. Mining Sequential Patterns with VC-Dimension and Rademacher Complexity. Algorithms 13, 5 (2020), 123.
- [31] Sacha Servan-Schreiber, Matteo Riondato, and Emanuel Zgraggen. 2018. ProSecCo: Progressive Sequence Mining with Convergence Guarantees. In Proceedings of the 18th IEEE International Conference on Data Mining. 417–426.
- [32] Sacha Servan-Schreiber, Matteo Riondato, and Emanuel Zgraggen. 2020. ProSecCo: Progressive Sequence Mining with Convergence Guarantees. *Knowledge and Information Systems* 62, 4 (2020), 1313–1340.
- [33] Shai Shalev-Shwartz and Shai Ben-David. 2014. Understanding Machine Learning: From Theory to Algorithms. Cambridge University Press.
- [34] Mahito Sugiyama, Felipe Llinares-López, Niklas Kasenburg, and Karsten M Borgwardt. 2015. Significant subgraph mining with multiple testing correction. In *Proceedings of the 2015 SIAM International Conference on Data Mining*. SIAM, 37–45.
- [35] Aika Terada, Mariko Okada-Hatakeyama, Koji Tsuda, and Jun Sese. 2013. Statistical significance of combinatorial regulations. Proceedings of the National Academy of Sciences 110, 32 (2013), 12996–13001.
- [36] Hannu Toivonen. 1996. Sampling Large Databases for Association Rules. In Proc. 22nd Int. Conf. Very Large Data Bases (VLDB '96). Morgan Kaufmann Publishers Inc., San Francisco, CA, USA, 134–145.
- [37] Andrea Tonon and Fabio Vandin. 2019. Permutation Strategies for Mining Significant Sequential Patterns. In 2019 IEEE International Conference on Data Mining (ICDM). IEEE, 1330–1335.
- [38] Vladimir N. Vapnik. 1998. Statistical learning theory. Wiley.

## A APPENDIX: REPRODUCIBILITY

We now describe how to reproduce our experimental results. Code and data are available at https://github.com/VandinLab/MCRapper.

The code of MCRAPPER, TFP-R, and AMIRA are in the sub-folders mcrapper/ and amira/. To compile with recent GCC or Clang, use the make command inside each sub-folder.

The convenient scripts run\_amira.py and run\_mcrapper.py can be used to run the experiments (i.e., run AMIRA, MCRAPPER, and TFP-R). They accept many input parameters (described using the flag -h). You need to specify a dataset and the size of a random sample to create using the flags -db and -sz. E.g., to process a random sample of  $10^3$  transactions from the dataset mushroom with n = 100, run

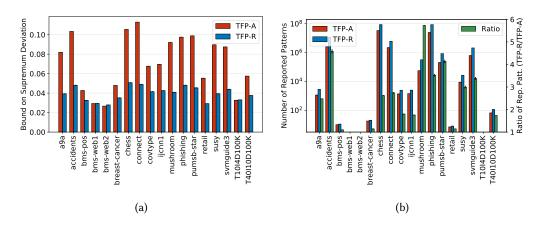
run\_mcrapper.py -db mushroom -sz 1000 -j 100

#### 124:28

and it automatically executes both AMIRA and MCRAPPER. The command line to process with TFP-R a sample of  $10^4$  transactions from the dataset retail with n = 30 and  $\theta = 0.05$  is

The run\_all\_datasets.py script runs all the instances of MCRAPPER and AMIRA in parallel, and can be used to reproduce all the experiments described in Sect. 6. The run\_tfp\_all\_datasets.py script reproduces the experiments for TFP-R and TFP-A.

All the results are stored in the files results\_mcrapper.csv and results\_tfp\_mcrapper.csv.



# **B** ADDITIONAL RESULTS

Fig. 5. (a) Bounds on the Supremum Deviation obtained by TFP-R and TFP-A for  $\theta$  = 0.05. (b) Number of reported patterns (left *y*-axis) and ratios (right *y*-axis) by TFP-R and TFP-A.

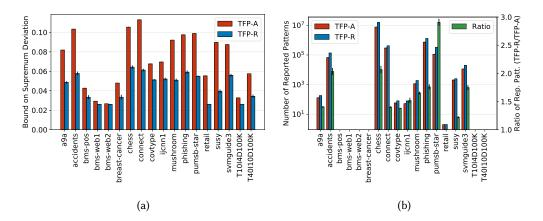


Fig. 6. (a) Bounds on the Supremum Deviation obtained by TFP-R and TFP-A for  $\theta$  = 0.25. (b) Number of reported patterns (left *y*-axis) and ratios (right *y*-axis) by TFP-R and TFP-A.

Leonardo Pellegrina, Cyrus Cousins, Fabio Vandin, and Matteo Riondato

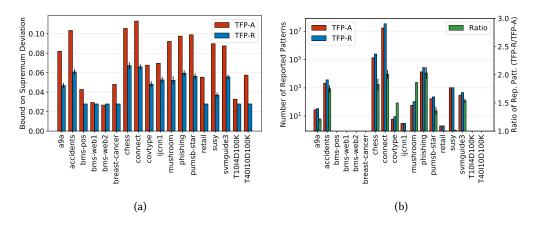


Fig. 7. (a) Bounds on the Supremum Deviation obtained by TFP-R and TFP-A for  $\theta$  = 0.5. (b) Number of reported patterns (left *y*-axis) and ratios (right *y*-axis) by TFP-R and TFP-A.